Simulation of FCC Fractionator using ASPEN PLUS

A project report submitted in partial fulfillment of degree MASTER OF TECHNOLOGY

In

Refining and Petrochemical Engineering

(Academic Session 2005-07)

By

Mayur Ronghe Roll No.R080205016

Internal Guide

Dr. D.N.Saraf Distinguished Professor U.P.E.S Dehradun External Guide


Mr.C.Bennet Chem.Engg.Div. I.O.C R&D



UPES - Library DI518 RON-2007-MT

COLLEGE OF ENGINEERING STUDIES UNIVERSITY OF PETROLEUM AND ENERGY STUDIES DEHRADUN (U.K) 248007

MAY 2007



इंडियन ऑयल कॉर्पोरेशन लिमिटेड

अनुसंधान एवं विकास केन्द्र सैक्टर-13, फरीदावाद-121007, हरियाणा (भारत)

Indian Oil Corporation Limited Research & Development Centre Sector-13, Faridabad-121007, Haryana (India) Phone : 91-129-2283702, 2283707, 2285511-12 91-129-2285611-16, 2225687-91 Fax : 91-129-2286221 (STD Code - 0129)

Gram : TELVIKAS

^{एण्ड} डी सैन्टर ^{Centre}R&D/TRG/110/2007/002

j

May 04, 2007

<u>CERTIFICATE</u>

This is to certify that **Mr. Mayur Ronghe**, a student of M.Tech (Refining & Petrochemical), final semester from **University of Petroleum & Energy Studies**, **Dehradun** has undergone Vocational Training at Indian Oil Corporation Limited, R&D Centre, Faridabad from 15.03.07 to 30.04.07. During this training period, he worked on the project "Simulation of FCC main fractionators using ASPEN PLUS" in Hydroprocessing Division of R&D Centre.

He was found quite sincere and hard working during this period.

I wish him all the success in his future career.

(S.M.sánduja) Dy. Manager (Training)



UNIVERSITY OF PETROLEUM & ENERGY STUDIES

CERTIFICATE

This is to certify that the project work entitled " **Simulation of FCC fractionator using ASPEN PLUS** " submitted by **Mayur Ronghe** in partial fulfillment of the requirements for the award of the degree of Master of Technology (Refining and Petrochemical Engineering), at College of Engineering, University of Petroleum and Energy Studies, Dehradun, is a record of the work carried out by him at Indian Oil Corporation Limited (Research and Development Centre), Faridabad under the guidance of Mr. C. Bennet (Chemical Engineering Division) and myself.

This work has not been submitted elsewhere for the degree.

Dr.D.N.Saraf Distinguished Professor

Corporate Office : Hydrocarbons Education & Research Society 3rd Floor, PHD House, 4/2, Siri Institutional Area August Kranti Marg, New Delhi-11001 India Ph. + 91-11-41730151-53 Fax: +91-11 1730154

Main Campus : Energy Acres, PO Bidholi, Via Prem Nagar, Dehradun-248 007 (Uttaranchal) India Ph. +91-135-2261090-91, 2694201/203/208 Fax +91-135-2694204 Regional Centre (NCR) : SCO 9-12, Sector-14, Gurgaon 122 ((Haryana), India Ph : + 91-124-4540300 Fax : +91 124 4540 330

E-mail info@upes.ac.in URL www.upes.ac.in

ACKNOWLEDGEMENT

Before getting into the thick of things I would like to add a few heartfelt words for the people who were a vital part of project and gave me an unending support right from the very beginning of the project.

I extend my profound gratitude to IOCL R&D, Faridabad for allowing me to work therefore my project and giving access to ASPEN PLUS simulation software. I am also thankful to Dr.V.Krishnan, DGM (Chemical Engg. Division) Mr.S. Saravanan, Research Officer and Mr C. Bennet, Research Officer, (Chemical Engg. Division) Indian Oil Corporation Limited, Research and Development center for their inspiration, interest, guidance and suggestions throughout the project work.

It is a great pleasure to me to express my deep sense of gratitude and respect to **Dr.D.N.Saraf**, Distinguished professor of college of engineering, UPES, Dehradun for giving enormous help and guidance to pursue my project.

I also record my sincere thanks to **Dr. R.P Badoni** Distinguished professor of college of engineering, UPES, Dehradun for encouraging me and helping me to do this project in IOCL R&D Division.

At last I would like to express my thanks to all my colleagues for helping and supporting me.

MAYUR RONGHE

Contents

Chapter		Name	Pg. No.
		List of Figures	a
1	<u></u>	Introduction	01
2		Fluid Catalytic Cracking	02-04
3		Literature Survey	05-13
	3.1	Standard Test Methods for Distillation of Petroleum	07
	3.2	General Strategy of Mathematical Solution	08-11
	3.3	Rigorous Methods for Multicomponent Distillation	11
	3.4	Thermodynamic Model	12-13
4	. —	ASPEN PLUS	14
	4.1	Sensitivity analysis using Aspen Plus	15
5		Steady State Simulation using Aspen Plus	16-19
	5.1	Input Data for Process Flowsheet	20-25
6		Result and Discussion	26-30
7		References	31
****		Annexure	

List of Figures

Fig No.	Title	Pg. No.
2.1	FCCU Overview	04
3.1	FCC Fractionator	05
3.2	Three Phase Equilibrium Flash	08
5.1	Block Selection	16
5.2	Developed Process Flowsheet	17
5.3	Component Specification Window	17
5.4	Assay Specification Window	18
5.5	Block Specification Window	18
5.6	Simulation Result Window	19
6.1	TBP Curve plot	28
6.2	Temperature Profile- Main Column	29

.

Chapter 1

Introduction

In the refinery operations catalytic cracking has a great importance because it breaks complex hydrocarbons into simpler molecules in order to increase the quality and quantity of lighter, more desirable products and decrease the amount of residuals. This process rearranges the molecular structure of hydrocarbon compounds to convert heavy hydrocarbon feedstock into lighter fractions such as kerosene, gasoline, LPG, heating oil, and petrochemical feedstock.

Catalytic cracking is similar to thermal cracking except that catalysts facilitate the conversion of the heavier molecules into lighter products. Use of a catalyst (a material that assists a chemical reaction but does not take part in it) in the cracking reaction increases the yield of improved-quality products under much less severe operating conditions than in thermal cracking. Typical temperatures are from 450°-950° C at much lower pressures of 0.7-1.5 atm. The catalysts used in refinery cracking units are typically solid materials (zeolite, aluminum hydrosilicate, treated bentonite clay, fuller's earth, bauxite, and silica-alumina) that come in the form of powders, beads, pellets or shaped materials called extrudites.

There are three basic functions in the catalytic cracking process:

Reaction - Feedstock reacts with catalyst and cracks into different hydrocarbons;

Regeneration - Catalyst is reactivated by burning off coke; and

Fractionation - Cracked hydrocarbon stream is separated into various products.

The catalytic cracking process is very flexible, and operating parameters can be adjusted to meet changing product demand. In addition to cracking, catalytic activities include dehydrogenation, hydrogenation, and isomerization.[2]

Chapter 2

Fluid Catalytic Cracking

Fluid catalytic cracking is a catalytic conversion process for converting heavy gas oils, namely, vacuum distillates into more valuable products such as LPG, gasoline, cycle oils, olefin rich light hydrocarbons that may be further processed to even more valuable products and fuel oils. The fluid catalytic cracking is a low pressure, intermediate to high temperature process. This process may be designed and operated to achieve either of the processing objectives:

a) Maximization of middle distillates;

b) Maximization of LPG and gasoline.

Reactions in this process are believed to proceed through the formation of carbonium ions. These carbonium ions undergo a number of reactions which include isomerization, carbon - carbon bond scission, hydrogen transfer and termination. Praffines crack to form lighter paraffin and olefins by carbon-carbon bond scission. Isoparaffines crack more rapidly than normal paraffines of the same carbon number. A high degree of isomerization in catalytic cracking results in low yield of methane, ethane, and ethylene. The most reactive class of hydrocarbon is Olefins. Under severe conditions the high boiling point olefins are converted to low carbon number olefins in the LPG and light gasoline boiling ranges. The hydrogen transfer reactions stabilizes gasoline boiling range olefins formed by primary cracking of gas oil, prior to their cracking further to C3-C4 by secondary reactions. The formation of aromatics takes place by hydrogen transfer reaction. The direct dehydrogenation of hydrocarbons produces hydrogen.


In this process oil is cracked in the presence of a finely divided catalyst, which is maintained in an aerated or fluidized state by the oil vapors. The fluid cracker consists of a catalyst section and a fractionating section that operate together as an integrated processing unit. The catalyst section contains the reactor and regenerator, which, with the standpipe and riser, form the catalyst circulation unit. The fluid catalyst is continuously circulated between the reactor and the regenerator using air, oil vapors, and steam as the conveying media.

A typical FCC process involves mixing a preheated hydrocarbon charge with hot, regenerated catalyst as it enters the riser leading to the reactor. The charge is combined with a recycle stream within the riser, vaporized, and raised to reactor temperature (480°-540° C) by the hot catalyst. As the mixture travels up the riser, the charge is cracked at 0.7-2.04 atm. In the more modern FCC units, all cracking takes place in the riser. The "reactor" no longer functions as a reactor; it merely serves as a holding vessel for the cyclones. This cracking continues until the oil vapors are separated from the catalyst in the reactor cyclones. The resultant product stream (cracked product) is then charged to a fractionating column where it is separated into fractions, and some of the heavy oil is recycled to the riser.[2]

FCC fractionator is associated with the overhead condenser, two side strippers and four pumparrounds. Light end products like LPG, Gasoline are separated from overhead assembly where as the heavy products like Heavy Naphtha, Light cycle Oil, Heavy Cycle oil will get separated from the respective side strippers. Pumparounds are used to maintain the stage temperature and recover the energy from the vapour stream flowing up the column.

Spent catalyst is regenerated to get rid of coke that collects on the catalyst during the process. Spent catalyst flows through the catalyst stripper to the regenerator, where most of the coke deposits burn off at the bottom where preheated air and spent catalyst are mixed. Fresh catalyst is added and worn-out catalyst removed to optimize the cracking process.

Fig.2.1 (FCCU Overview)



Chapter 3

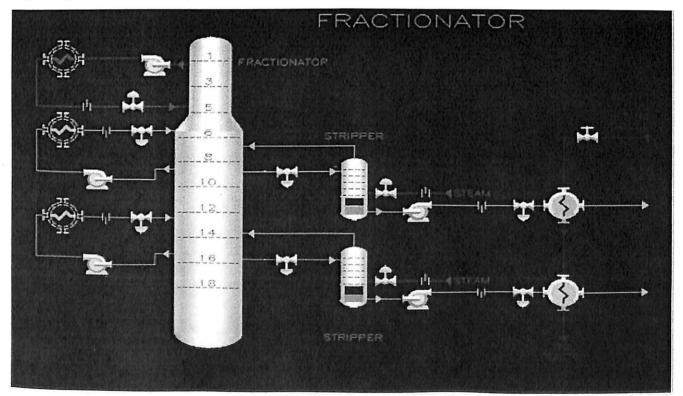
Literature Survey

The FCC main fractionator is a multicomponent distillation column equipped with four pumparounds (HN, LCO, HCO, and fractionator Bottoms), an Overhead Reflux System, and two Side Strippers for HN and LCO products.

The vapors from the Converter enter the quench or bottom section of the fractionator where they are cooled with the circulating bottoms pumparound which cascades down over the vapor entry point. This section of the tower also acts as a scrubber to prevent catalyst fines from passing up the tower into the more valuable "clean" products. Steam is injected to the base of the tower to keep the catalyst in suspension in the bottoms liquid.

The fractionator bottoms product and recycle streams are drawn from the bottoms pumparound downstream of the Slurry Settler. The recycle is returned to the riser from the bottom of the Slurry Settler for recovery of entrained catalyst and is mixed with the fresh feed, while the product is taken from the top of the Slurry Settler. Products HN, LCO are stripped out from their respective strippers. Gasoline, Sour Water and Wet gases are separated from the overhead. Part of the gasoline is pumped back to the tower as reflux.[4]

Fig 3.1 (FCC Fractionator)



In multi-stage, multi-component distillation column two types of problem arises, namely- Design and Simulation. (In design case column performance is given in terms of composition and we have to find out the critical number of equilibrium stages, feed plate, optimum reflux ratio etc. For solving design problems, very few methods are available in literature). In case of simulation also know as rating problem is applicable to existing column. In this case the number of theoretical stages, feed plate location, reflux ratio etc., are known and composition of the products are required to be found out. For solving simulation, numerous methods are available in literature.

Here we concentrate only on simulation problem using ASPEN PLUS simulation software. This simulation comes under rigorous calculation. Rigorous is used for solving the fundamental equation allocated with multicomponent stage-wise separation like material balance, energy balance, equilibrium relation for each stage. All the co-relation and non-linear algebraic equation for solving these equations are quite tedious and iterative and it needs software assistance.

In this thesis work, we are using Aspen Plus for the simulation of the column. All the specification for the process flowsheet has specified to simulate it and the simulated result has been analyzed. The column performance has been checked by varying the input data. Finally we have done the sensitivity analysis for the column by using the model analysis tool.

3.1 Standard Test methods for Distillation of Petroleum

1. ASTM D86

Standard Test Method for Distillation of Petroleum Products at Atmospheric Pressure.

This test method covers the atmospheric distillation of petroleum products using a laboratory batch distillation unit to determine quantitatively the boiling range characteristics of such products as natural gasoline, light and middle distillates, automotive spark-ignition engine fuels, aviation gasoline, aviation turbine fuels, regular and low sulfur diesel fuels, special petroleum spirits, naphtha, white spirits, kerosene, and Grades 1 and 2 burner fuels.

The test method is designed for the analysis of distillate fuels; it is not applicable to products containing appreciable quantities of residual material.

The method gives only the yield data. It cannot be used to separate the given sample into different cuts. This test method covers both manual and automated instruments.

2. ASTM D1160

Standard Test Method for Distillation of Petroleum Products at Reduced Pressure.

This test method covers the determination, at reduced pressures (vacuum distillation), of the range of boiling points for petroleum products that can be partially or completely vaporized at a maximum liquid temperature of 400°C. Both a manual method and an automatic method are specified. The pressure applied varies from 5 mm Hg to 40 mm Hg. The apparatus gives only the yield data; it cannot be used to separate the crude into different cuts.

Atmospheric Equivalent Temperature (AET): -The temperature at which the component would boil if the pressure is atmospheric pressure.

3. ASTM D2887

Standard Test Method for Boiling Range Distribution of Petroleum Fractions by Gas Chromatography.

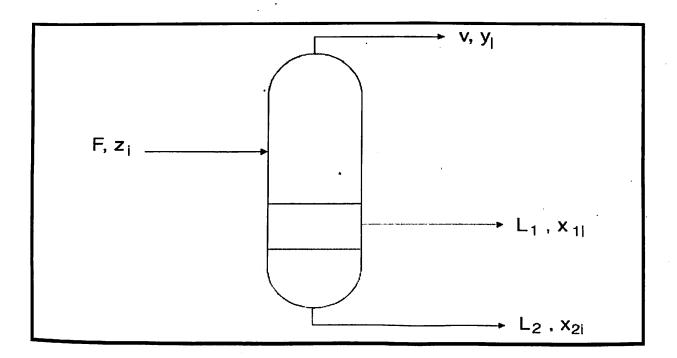
This test method covers the determination of the boiling range distribution of petroleum products. The test method is applicable to petroleum products and fractions having a final boiling point of 538°C (1000°F) or lower at atmospheric pressure as measured by this test method. This test method is limited to samples having a boiling range greater than 55°C (100°F), and having a vapor pressure sufficiently low to permit sampling at ambient temperature.

3.2 General Strategy of Mathematical Solution

Flash Calculations

Calculations for equilibrium flash operations such as flash drums, mixers, splitters, and valves. Flash calculations are also used to determine the thermodynamic state of each feed stream for any unit operation. For a flash calculation on any stream, there are a total of NC + 3 degrees of freedom, where NC is the number of components in the stream. If the stream composition and rate are fixed, then there are 2 degrees of freedom that may be fixed. These may, for example, be the temperature and pressure (an isothermal flash). The difference in the enthalpy of the feed and product streams constitutes the net duty of that unit operation.

Fig 3.2(Three phase equilibrium flash)



MESH Equations:

The Mass balance, Equilibrium, Summation, and Heat balance (or MESH) equations which may be written for a three-phase flash are given by:

Total Mass Balance:

$$F = V + L_1 + L_2$$

(1)

Component Mass Balance:

$$F_{i} = V_{1i} + L_1 + L_2 \tag{2}$$

Equilibrium:

$$y_i = K_{1i} x_{1i}$$
 (3)

$$y_i = K_{2i} x_{2i}$$
 (4)

$$x_{1i} = \frac{K_{2i}}{K_{1i}} x_{2i} \tag{5}$$

Summations:

$$\sum_{i} y_{i} - \sum_{i} x_{1i} = 0$$
(6)
$$\sum_{i} y_{i} - \sum_{i} x_{2i} = 0$$
(7)

Heat Balance:

$$FH_f + Q = VH_v + L_1H_{1l} + L_2H_{2l}$$
(8)

Two-phase Isothermal Flash Calculations

For a two-phase flash, the second liquid phase does not exist, i.e., L2 = 0, and L1 = L in equations (1) through (8) above. Substituting in equation (2) for L from equation (1), we obtain the following expression for the liquid mole fraction, xi:

$$x_{i} = \frac{-z_{i}}{(K_{i} - 1)\frac{V}{F} + 1}$$
(9)

The corresponding vapor mole fraction is then given by:

$$y_t = K_t x_t \tag{10}$$

The mole fractions, xi and yi sum to 1.0, i.e.:

$$\sum_{i} x_{i} = \sum_{i} y_{i} = 1.0 \tag{11}$$

However, the solution of equation (11) often gives rise to convergence difficulties for problems where the solution is reached iteratively. Rachford and Rice in 1952 suggested that the following form of equation (11) be used instead:

$$\sum_{i} y_{i} - \sum_{i} x_{i} = \sum_{i} \frac{(K_{i} - 1) z_{i}}{(K_{i} - 1) \frac{V}{F} + 1} \le TOL$$
(12)

Equation (12) is easily solved iteratively by a Newton-Raphson technique, with V/F

as the iteration variable.

The following steps outline the solution algorithm:

1. The initial guesses for component K-values are obtained from ideal K-value methods. An initial value of V/F is assumed.

2. Equations (9) and (10) are then solved to obtain xi's and yi's.

3. After equation (12) is solved within the specified tolerance, the composition convergence criteria are checked, i.e., the changes in the vapor and liquid mole fraction for each component from iteration to iteration are calculated:

$$\frac{\left|\left(x_{i,JTER} - x_{i,TTER-1}\right)\right|}{x_{i}} \le TOL$$
(14)

4. If the compositions are still changing from one iteration to the next, a damping factor is applied to the compositions in order to produce a stable convergence path.

5. Finally, the VLE convergence criterion is checked, i.e., the following condition must meet.

$$\left| \left(\sum y_i - \sum x_i \right)_{TER} - \left(\sum y_i - \sum x_i \right)_{TER-1} \right| \le TOL$$
(15)

If the VLE convergence criterion is not met, the vapor and liquid mole fractions are damped, and the component K-values are re-calculated. Rigorous K-values are calculated using equation of state methods, generalized correlations, or liquid activity coefficient methods.

6. A check is made to see if the current iteration step, ITER, is greater than the maximum number of iteration steps ITERmax. If ITER > ITERmax, the flash has failed to reach a solution, and the calculations stop. If ITER < ITERmax, the calculations continue.

7. Steps 2 through 6 are repeated until the composition convergence criteria and the VLE criterion are met. The flash is then considered solved.

8. Finally, the heat balance equation (8) is solved for the flash duty, Q, once V and L are known.

3.3 Rigorous methods for Multicomponent distillation-type separation

Availability of large digital computers has made possible rigorous solutions of equilibrium-stage models for multicomponent, multistage distillation-type columns to an exactness limited only by the accuracy of the phase equilibrium and enthalpy data utilized. Time and cost requirements for obtaining such solutions are very low compared with the cost of manual solutions. Methods are available that can accurately solve almost any type of distillation-type problem quickly and efficiently. In general, these procedures make use of equation partitioning in conjunction with equation tearing and/or linearization by Newton-Raphson techniques.

(1) Thiele-Geddes stage-by-stage method for simple distillation

(2) Friday and Smith

(i) Bubble point (BP) method

(ii)Sum-Rates Method

(3) Boston and Sullivan inside-out method.

(4) Naphthali & Sandholm Simultaneous correction (SC) procedures.

In this simulation exercise Inside -Out method is used.

3.4 Thermodynamic Model.

The accuracy of any process simulation by computer software depends directly on the accuracy of the K-values used. The K-values are the essential ingredient for design and simulation of a separation system involving distillation columns, flash separators, etc.

At a given temperature T and pressure P, equilibrium is established between a liquid mixture and a vapor mixture on the condition that for each component *l*:

$$\mu_{iG}(T, P, y_{1,...,y_N}) = \mu_{iL}(T, P, x_1, ..., x_N)$$

where,

 μ_i = chemical potential of component i

When the chemical potential of each component I, both phases is expressed in terms of fugacity using

$\mu_{iG}(T,P,y_1,,y_N) = \mu_i^{o}(T) + RT \ln f_{iG}(T,P,y_1,,y_N)$	17
$\mu_{il}(T,P,x_1,,x_N) = \mu_i^o(T) + RT \ln f_{il}(T,P,x_1,,x_N)$	18

with $\mu_i^{o}(T)$ the chemical potential of component I for the ideal gas at temperature T and a pressure of 1 bar, equation 16 reduces to :

 $f_{iG}(T,P,y_1,...,y_N) = f_{iL}(T,P,x_1,...,x_N)$ 19 where,

 f_i = fugacity of component i

Using the definition of the fugacity coefficient relating the fugacities of each component in both liquid and vapor phase to its mole fraction x_i and y_i in both phases:

$f_{iG}(T,P,y_1,\ldots,y_N) = \phi_{iG}(T,P,y_1,\ldots,y_N)y_iP$	20
$f_{iL}(T,P,x_1,\ldots,x_N) = \phi_{iL}(T,P,x_1,\ldots,x_N)x_iP$	21

12

.....16

where,

 ϕ_i = fugacity of component i

and combining equations 20 and 21 the ratio of the mole fractions of each component in vapor and liquid phase, the so called K-factor can be obtained using:

 $y/x = K_i = \phi_{iL}(T, P, x_1, \dots, x_N)/\phi_{iG}(T, P, y_1, \dots, y_N)$

.....22

with values of fugacity coefficients ϕ_{iL} and ϕ_{iG} obtained from an equation of state.

In this simulation exercise I am using Grayson-Streed property package for the evaluation of K- value. This model is generally used for hydrocarbon mixture. The GS correlation can also be used for simulating topping units and heavy ends vacuum applications. The vapour phase fugacity coefficients are calculated with the Redlich Kwong equation of state. The pure liquid fugacity coefficients are calculated via the principle of corresponding states.

Chapter 4

ASPEN PLUS

ASPEN PLUS is a software package designed to allow a user to build a process model and then simulate the model .ASPEN PLUS can be used for a wide variety of chemical engineering tasks. Sample applications found in test programs include calculation of viscosity and thermal conductivity of various substances, determination of parameters for chemical systems, hydrogenation and distillation systems, solids handling, costing and economic evaluation, electrolyte systems, and advanced physical properties. For example, it can execute tasks as simple as describing thermodynamic properties of an ethanol and water mixture or as complex as predicting the steadystate behavior of a full-scale petrochemical plant without tedious calculations. This is where the idea of a process model is helpful. A process model can be defined as an engineering system's "blue print." The process model is a complete layout of the engineering system including the following: *Flowsheet*

The process model flowsheet maps out the entire system. The flowsheet shows one or more inlet streams entering into the system's first unit operation (i.e., heat exchanger, compressor, reactor, distillation column, etc.) and continues through the process, illustrating all intermediate unit operations and the interconnecting streams. The flowsheet also indicates all product streams. Each stream and unit operation is labeled and identified.

Chemical Components

The process model specifies all chemical components of the system from the necessary reactants and products, to steam and cooling water.

Operating Conditions

All unit operations in the process model are kept under particular operating conditions (i.e., temperature, pressure, size). These are usually at the discretion of the engineer, for it is the operating conditions of the process that affect the outcome of the system.

ASPEN PLUS allows us to create your own process model, starting with the flowsheet, then specifying the chemical components and operating conditions. ASPEN PLUS will take all of your specifications and, with a click of the mouse button, simulate the model. The process simulation is the action that executes all necessary calculations needed to solve the outcome of the system, hence predicting its behavior. When the calculations are complete, ASPEN PLUS lists the results, stream

by stream and unit by unit, so you can observe what happened to the chemical species of your process model. [1]

Procedure for flowsheet simulation.

1. Process flowsheet development using model library.

- 2. Specify the component.
- 3. Specify the thermodynamic package.
- 4. Specify the block with required input.
- 5. Run the simulation.

4.1 Sensitivity analysis by using Aspen Plus

Sensitivity analysis is a tool for determining how a process reacts to varying key operating and design variables. You can use it to vary one or more flowsheet variables and study the effect of that variation on other flowsheet variables. It is a valuable tool for performing "what if" studies. The flowsheet variables that are varied must be inputs to the flowsheet. They can not be variables that are calculated during the simulation. You can use sensitivity analysis to verify if the solution to a design specification lies within the range of the manipulated variable. You can also use it to perform simple process optimization. [6]

Sensitivity blocks provide additional information to base-case results, but have no effect on the basecase simulation. The simulation runs independently of the sensitivity study.

Define a sensitivity block by:

1. Creating the sensitivity block.

2. Identifying the sampled flowsheet variables.

3. Identifying the input variables to manipulate to generate the table.

4. Defining what you want ASPEN PLUS to tabulate.

Chapter 5

Steady State Simulation using ASPEN PLUS

Flow sheet development is the first step of the simulation. Flowsheet can be developed by using model library. Model library is the collection of all process equipment, from where we can select the required equipment for the process flowsheet. Here I am using three three equipments/blocks to develop my process flow sheet.

a) Mixer

b) Heater

c) Fractionator

Since I don't have any reactor effluent composition data, here I am using the product assay and some product stream composition data to generate my feed. The input of the mixer is all the product streams of the fractionator. Output of the mixer is the fractionator feed which will get heated to the required temperature in the heater. Block connection can be done by using the material stream, where we can connect the blocks and name the streams. During the block specification we can give design specification to fix any parameter by varying the other one.

Fig.5.1 (Block Selection)

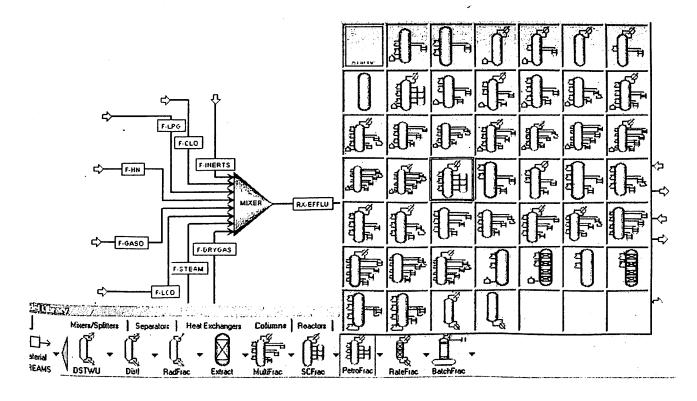
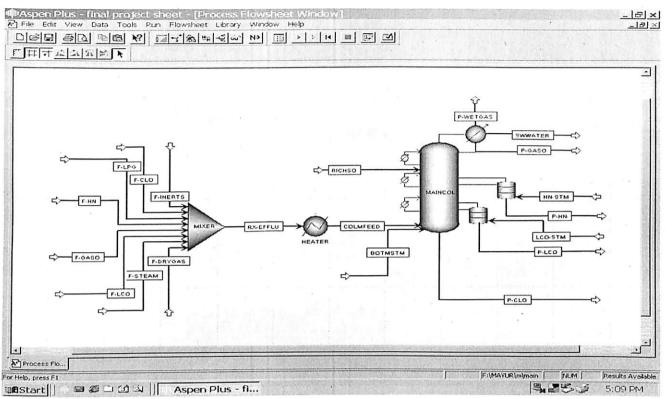


Fig.5.2 (Developed Process Flowsheet)



Once the flowsheet is developed, property, streams and block specification is required to run the simulation.

Fig.5.3 (Component Specification window)

Specifications - EB	· • •	<< []	<u>・</u> >>> 口齒	N+	125	
Setup Components Specifications	Selection Petrol	A JAP DOTAL	entional ✓Datab	anks		
(E) (Assay/Blend	Component ID	1 Type	1 Component name	Formula	1	
 Light-End Properties 	STEPPER	Conventional	WATER	H20		
Petro Characterization Pseudocomponents	02	Conventional	OXYGEN	02		
Attr-Comps	N2	Conventional	NITROGEN	N2	-	
Herry Comps UNIFAC Groups	CO	Conventional	CARBON MONOX	aco	-	
Comp-Groups	C02	Conventional	CARBON-DIOMD	ECO2	-	
🖸 🗹 Comp-Lists	H2S	Conventional	HYDROGEN-SUL	FH2S	-	
Properties	H2	Conventional	HYDROGEN	H2		
(À) Streams (À) Blocks	METHANE	Conventional	METHANE	CH4		
P Reactions	ETHILENE	Conventional	ETHYLENE	C2H4	- 1	
Convergence	ETHANE	Conventional	ETHANE	C2H6	-	
Flowsheeting Options Model Analysis Tools	PROPY-01	Conventional	PROPYLENE	C3H6-2		
EO Configuration	PROPA-01	Conventional	PHOPANE	C3H8	- 1	
(A) Results Summary	SOBU-01	Conventional	ISOBUTYLENE .	C4H8-5	-	
	ISOBU-02	Conventional	ISOBUTANE	C4H10-2	-	
	N-BUT-01	Conventional	N-BUTANE	C4H10-1	-	
					nent Nam	ie or Formula. See Help

Fig 5.4(Assay specification window)

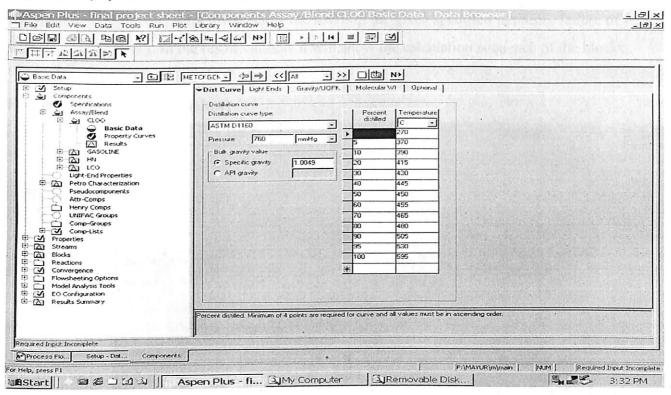


Fig 5.5(Block specification window)

IIII/Aspen Plus - final project she ☐ File Edit View Data Tools Run F	et - [Block MAINCOL (PetroFrac) Setup - Data Brow tot Lorary Window Help	/ser]
the state of the s	(WHANN III) > FR III III III	
Setup Setup Setup Constraints Setup Setup Setup Setup Setup Setup Setup Setup Setup Setup Setup Setup Setup Setup Setup Setup Setup Setup Setup Setup Setup Setup Setup Setu	METCKGCN - < <th></th>	
Ports Stream Results		16 Main column stages 4 Pumparound(s) 2 Side stripper(s)
Process Flo. Block MAINC		
Web, press Fi MaStart 日 @ 二 日 ふ	Aspen Plus - fin	F:(MAYUR)mimain NUM

Once the all input specification is given we can run the simulation. If all the given input specification will meet convergence criteria it will show the result in the given specified iteration, failure of which will not give the result. In the result window it will show the calculation sequence of the blocks.

Fig 5.6(Simulation result window)

the second statement and the second	a Tools Run Library	事心 N III > > K III	R N	1.		<u>-18</u>
甘豆たいない			i			
	2	and the second second				
Cakulation Sequence		FOR THE FLOWSHEET:				
-	->Calculations begi	n		· · · · · · · · · · · · · · · · · · ·		
	Block: MIXER	Model: MIXER				
	Block: HEATER	Model: HEATER				
	Block: MAINCOL	Hodel: PETROFRAC				
	Convergence i					
	0L IL 1 10	Err/Tol 477.27				1
	2 10	192.17				
	3 10	154.21				
	4 10 5 3	102.05 100.57				No start
	6 10	46.037		and the property in the second		
	7 10	20.616				and a start
	8 3 9 10	26.432 7.2064				
	. 10 10	10.914				
	11 10	6.5178				
<i>t</i> =	12 10 13 3	2.6755 6.8032				
	13 3	1.7436				
	15 2	0.65148				
	->Simulation calcul	ations completed		•		
	That we have					
. In a party lower stream	I assessment of participation					
ore ∜ Jocks have been executed				· · · · · · · · · · · · · · · · · · ·		
Process Flo Control	and the second se					
tion run completed		and the second		F:\MAYUR\m\main	NUM	Results Avai
	3 ZA 25 11		STREET BOARD STREET	instant ok fastaan		
Start 📄 🗃 🏈	⊇ 🖾 🔄 🛛 Aspe	n Plus - ti			425	12:25 PM

5.1 Input data for the process flowsheet.

A) Components

ID	FORMULA
WATER	H2O
O2	O2
N2	N2
CO	CO
CO2	CO2
H2S	H2S
H2	H2
METHANE	CH4
ETHYLENE	C2H4
ETHANE	C2H6
PROPY-01	C3H6-2
PROPA-01	C3H8
ISOBU-01	C4H8-5
1-PEN-01	C5H10-2
N-PEN-01	C5H12-1

B) Feed Assay

a) Clarified Oil (CLO)

SPECIFIC GRAVITY 60F/60F1.0049MASS FLOW (KG/HR)88800DISTILLATION CURVESPERCENT DISTILLED VERSUS TEMPERATURE, C

PERCENT DISTILLED	ASTM D1160 LV PCT	TBP LV PCT
· 0	270.0	260.2
5	370.0	341.7
10	390.0	380.6
30	430.0	425.8
50	450.0	450.0
70	465.0	465.0
90	505.0	505.0
95	530.0	530.0
100	595.0	595.0

b) Gasoline

SPECIFIC GRAVITY 60F/60F0.716MASS FLOW (KG/HR)59600DISTILLATION CURVESPERCENT DISTILLED VERSUS TEMPERATURE, C

	ASTM	
PERCENT	D86	TBP
DISTILLED	LV PCT	LV PCT
		~~~~~~
0	44.0	9.0
5	52.0	25.7
10	56.0	32.8
30	67.0	53.4
50	84.0	79.8
70	110.0	114.2
90	138.0	148.3
95	155.0	165.9
100	170.0	183.4

c) Light Cycle Oil (LCO)

SPECIFIC GRAVITY 60F/60F0.9137MASS FLOW (KG/HR)58800DISTILLATION CURVESPERCENT DISTILLED VERSUS TEMPERATURE, C

	ASTM	<b></b>
PERCENT	D86	TBP
DISTILLED	LV PCT	LV PCT
0	179.0	139.9
5	198.0	175.6
10	212.0	191.2
30	252.0	245.0
50	289.0	293.1
70	335.0	346.6
90	383.0	399.2
95	397.1	414.6
100	411.3	430.0

## d) Heavy Naphtha (HN)

SPECIFIC GRAVITY 60F/60F0.8204MASS FLOW (KG/HR)19600DISTILLATION CURVESPERCENT DISTILLED VERSUS TEMPERATURE, C

PERCENT DISTILLED	ASTM D86 LV PCT	ТВР Г LV РСТ
0	89.0	41.7
5	128.0	91.5
10	140.0	115.4
30	164.0	153.4
50	182.0	181.1
70	196.0	201.7
90	225.0	236.7
95	247.0	259.2
100	265.0	281.8

## C) Streams

a) Liquefied Petroleum Gas (LPG)

COMPONENT MOLE FLOW (KMOL/HR)

171
84.74
190.63
101.57
28.49

b) Dry Gas

COMPONENT	MOLE FLOW (KMOL/HR)
H2S	23.1
H2	57.97
METHANE	107.71
ETHYLENE	43.85
ETHANE	55.98

c) Inert

COMPONENT	MOLE FLOW (KMOL/HR)
N2	43.14
СО	4.45

6.67

CO2

d) Steam

COMPONENT MOLE FLOW (KMOL/HR)

1

WATER 486.66

e) Rich Stripping Oil (RICHSO)

COMPONENT MASS FRAC

LCO

MASS FLOW (KG/HR) 30000

a) Mixer

TEMPERAT	URE	С	469
<b>b)</b> Heater			
SPECIFIED	TEMPERATURE PRESSURE	C KG/SQCM	489.000 3.80000
c) Fractionat	or		
NUMBER O CONDENSE CONDENSE	<b>R</b> TEMPERATURE	C /MKCAL/H	18 40.0000 -22.0000
STAGE	PRESSURE ( K	G/SQCM)	
1 2 18	3.03323 3.48323 3.83323		

NO REBOILER

## d) Strippers

**I.HN-STRIP:** 

NUMBER OF STAGE	S	2
DRAW STAGE FROM	I MAIN COLUMN	4
VAPOR OVERHEAD	RETURN STAGE TO MAIN COLUMN	3
BOTTOMS RATE	KG/HR	19,600.0
NO REBOILER		

2.LCO-STRIP:

NUMBER OF STAGES		2
DRAW STAGE FROM	MAIN COLUMN	10
VAPOR OVERHEAD F	RETURN STAGE TO MAIN COLUMN	9
BOTTOMS RATE	KG/HR	85,400.0
NO REBOILER		

e) Pumparrounds

.

1.PUMPAROUND HN

DRAW STAGE			. 4
RETURN STAGE			3
FLOW	KG/HR		386,000.
DELTA TEMPERAT	ΓURE	С	- 47.0000

:

2. PUMPAROUND LCO :

DRAW STAGE			10
<b>RETURN STAGE</b>			9
FLOW	KG/HR		230,000.
DELTA TEMPER	ATURE	С	- 66.0000

3.PUMPAROUND CLO :

DRAW STAGE			17
RETURN STAGE			16
FLOW	KG/HR		200,000.
DELTA TEMPERATU	JRE	С	- 104.000

## 4.PUMPAROUND HCO

DRAW STAGE	·		14
RETURN STAGE			13
FLOW	KG/HR		145,000.
DELTA TEMPERAT	URE	С	-132.000

:

### **Chapter 6**

## **Result and Discussion**

With the given input specification ASPEN simulator has converged the data and results are available without error message, which indicates the given input data is appropriate. The resultant TBP profile of each product stream is analyzed with the given feed assay (Lab data). The product and feed TBP curves are matching with minor deviations, Column temperature and pressure profile is also studied for each stage. The exercise has been carried out for the maximum separation of gasoline and light ends. The gasoline flow rate from the fractionator is found to be 475.28 kmol/hr which is more among all the product flow rate.

Comparison of product assay with the input data.

## 1. CLO

PERCENT	TBP (LV PCT)	
DISTILLED	INPUT	OUTPUT
0	260.2	88.07
5	341.7	347.15
10	380.6	384.58
30	425.8	422.24
50	450.0	446.92
-70	465.0	464.33
90	505.0	503.13
95	530.0	530.55
100	595.0	578.22

## 2. GASOLINE

PERCENT	TBP(LV PCT )	
DISTILLED	INPUT	OUTPUT
0	9.0	-81.7861
5	25.7	-15.5328
10	32.8	-7.2308
30	53.4	48.5449
50	79.8	79.5040
70	114.2	116.9848
90	148.3	161.0551
95	165.9	180.0987
100	183.4	208.1445

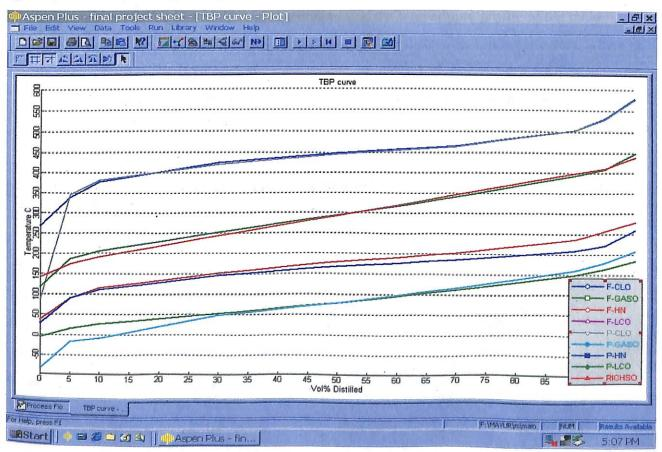
## **3. HEAVY NAPHTHA**

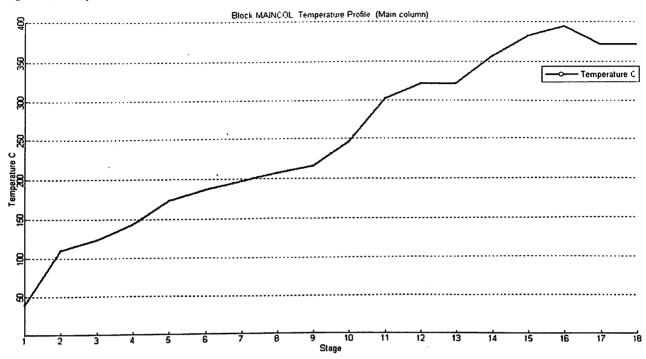
PERCENT	TBP(LV PCT )	
DISTILLED	INPUT	OUTPUT
0	41.7	29.9896
5	91.5	91.1228
10	115.4	111.7036
30	153.4	146.3566
50	181.1	167.2064
70	201.7	185.8400
90	236.7	209.6278
95	259.2	222.6605
100	281.8	259.4348

## **4. LIGHT CYCLE OIL**

PERCENT	TBP(LV PCT )	
DISTILLED	INPUT	OUTPUT
0	139.9	119.3090
5	175.6	187.3666
10	191.2	205.7382
30	245.0	252.767
50	293.1	294.2116
70	346.6	342.1728
90	399.2	395.3857
95	414.6	410.9585
100	430.0	449.2487

Fig.6.1 (TBP curve – Plot)





#### Fig.6.2 (Temperature Profile – Main column)

By analyzing the TBP curves of the various streams and the temperature profile of the main fractionator I can probably say that I have simulated the flowsheet with appropriate data, where as its not the exact or only criteria of analysis.

At the end of this work I have done Sensitivity analysis for the column. Column sensitivity in terms of reflux ratio has been studied for input pressure range. Result shows minute variation in reflux ratio for the given pressure range. Sensitivity analysis can be done for various parameters, but due to time constrain I have done for only one parameter. Results are as follows,

COL Press(Kg/CM ² )	RRatio
3.8000	2.186
3.9000	2.192
4.0000	2.198
4.1000	2.203
4.2000	2.209
4.3000	2.214
4.4000	2.220

4.5000	2.225
4.6000	2.230
4.7000	2.235
4.8000	2.240
3.332	2.138

A detail simulation report has enclosed in the Annexure.

#### Chapter 7

### References

1. William M. Luyben, Wiley Publication, Distillation Design and Control using ASPEN Simulation.

2. Raze. FCC Handbook.

3 Gerald L.Kaes.Refinery Process Modeling – Modeling an FCC Unit and Gas Plant.

4. Watkins R.N. Petroleum Refinery Distillation. Page no.137-149

5. S.W.Golden, G.R.Martin, A.W.Sloley. "FCC main fractionator revamps", Hydrocarbon Processing, March 1993 page no.77-81

6. Aspen Plus user Guide, Version10, page no.20, 1-11

# ANNEXURE

ASPEN PLUS PLAT:	GUJARA		.1 S PLANT SIMULATION		PAGE 1
 TOTAL FLOWSHEET	 BALANCE				
			IN	OUT	
RELATIVE DIFF MOLE(KMOL/HR	)		3042.72	3042.72	
0.000000E+00 MASS(KG/HR	)		304794.	304794.	-
0.190974E-15 ENTHALPY(MMKC 0.478908	CAL/H)		-65.1143	-124.957	
ASSAY DATA ANALYSIS	3				
ASSAY ID: CLOO					
SPECIFIC GRAVITY 60 API GRAVITY DENSITY GM/CC MOLECULAR WEIGHT DISTILLATION CURVES PERCENT DISTILLED V TEMPERATURE, C	3	1.00 9.31 1.00 MISSI	00 24	• •	
PERCENT DISTILLED		ASTM D1160 LV PCT	TBP LV PCT		
0 5 10 30 50 70 90 95 100		270.0 370.0 390.0 430.0 450.0 465.0 505.0 530.0 595.0			
PRES KG/SQCM	1.033	1.033			

ASSAY ID: GASOLINE

SPECIFIC GRAVITY 60F/60F	0.7160
API GRAVITY	66.1257
DENSITY GM/CC	0.7142
MOLECULAR WEIGHT	MISSING

DISTILLATION CURVES

## PERCENT DISTILLED VERSUS TEMPERATURE, C

------

		ASTM	
PERCE	ΝТ	D86	TBP
DISTI	LLED	LV PCT	LV PCT
			<b></b> -
0		44.0	9.0
5		52.0	25.7
10		56.0	32.8
30		67.0	53.4
50		84.0	79.8
70		110.0	114.2
90	•	138.0	148.3
95		155.0	165.9
100		170.0	183.4
PRES	KG/SQCM	1.033	1.033
ASSAY	ID: HEAVY	NAPHTHA	
API GF	FIC GRAVITY RAVITY TY GM/CC	60F/60F	0.8204 40.9768 0.8183

MISSING

## DISTILLATION CURVES

MOLECULAR WEIGHT

PERCENT DISTILLED VERSUS TEMPERATURE, C

		ASTM	
PERCE	NT	D86	TBP
DISTI	LLED	LV PCT	LV PCT
0		89.0	41.7
5		128.0	91.5
10		140.0	115.4
30		164.0	153.4
50		182.0	181.1
70		196.0	201.7
90		225.0	236.7
95		247.0	259.2
100		265.0	281.8
PRES	KG/SQCM	1.033	1.033

## ASSAY ID: LCO

SPECIFIC GRAVITY 60F/60F	0.9137
API GRAVITY	23.3648
DENSITY GM/CC	0.9114
MOLECULAR WEIGHT	MISSING

#### DISTILLATION CURVES

PERCENT DISTILLED VERSUS TEMPERATURE, C

PERCE DISTI		ASTM D86 LV PCT	TBP LV PCT
		179.0	139.9
0			
5		198.0	175.6
10		212.0	191.2
30		252.0	245.0
50		289.0	293.1
70		335.0	346.6
90		383.0	399.2
95		397.1	414.6
100		411.3	430.0
PRES	KG/SQCM	1.033	1.033

#### PHYSICAL PROPERTIES SECTION

.

.

,

#### COMPONENTS

-----

ID WATER O2 N2	TYPE C C C	FORMULA H2O O2 N2	NAME OR ALIAS H2O O2 N2	REPORT NAME WATER O2 N2
CO	C	CO	со	CO
CO2	c	C02	C02	CO2
H2S	C	H2S	H2S	H2S
H2	c	H2	H2	H2
METHANE	С	CH4	CH4	METHANE
ETHYLENE	С	C2H4	C2H4 .	ETHYLENE
ETHANE	С	C2H6	C2H6	ETHANE
PROPY-01	С	C3H6-2	С3н6-2	PROPY-01
PROPA-01	С	СЗН8	СЗН8	PROPA-01
ISOBU-01	С	C4H8-5	C4H8-5	ISOBU-01
ISOBU-02	С	C4H10-2	C4H10-2	ISOBU-02
N-BUT-01	С	C4H10-1	C4H10-1	N-BUT-01
1-PEN-01	С	C5H10-2	C5H10-2	1-PEN-01
2-MET-01	С	C5H12-2	C5H12-2	2-MET-01
N-PEN-01	С	C5H12-1	С5Н12-1	N-PEN-01
PC36C	С	MISSING	MISSING	PC36C
PC58C	С	MISSING	MISSING	PC58C
PC72C	С	MISSING	MISSING	PC72C
PC86C	С	MISSING	MISSING	PC86C
PC100C	С	MISSING	MISSING	PC100C
PC115C	С	MISSING	MISSING	PC115C
PC128C	С	MISSING	MISSING	PC128C
PC142C	C ·	MISSING	MISSING	PC142C
PC156C	С	MISSING	MISSING	PC156C
PC170C	С	MISSING	MISSING	PC170C

PC184C	С	MISSING	MISSING	PC184C
PC197C	С	MISSING	MISSING	PC197C
PC211C	С	MISSING	MISSING	PC211C
PC225C	C	MISSING	MISSING	PC225C
PC239C	С	MISSING	MISSING	PC239C
PC253C	С	MISSING	MISSING	PC253C
PC267C	С	MISSING	MISSING	PC267C
PC280C	С	MISSING	MISSING	PC280C
PC295C	С	MISSING	MISSING	PC295C
PC309C	С	MISSING	MISSING	· PC309C
PC323C	С	MISSING	MISSING	PC323C
PC336C	С	MISSING	MISSING	PC336C
PC350C	С	MISSING	MISSING	PC350C
PC364C	С	MISSING	MISSING	PC364C
PC379C	С	MISSING	MISSING	PC379C
PC392C	С	MISSING	MISSING	PC392C
PC406C	С	MISSING	MISSING	PC406C
PC420C	С	MISSING	MISSING	PC420C
PC444C	С	MISSING	MISSING	PC444C
PC466C	С	MISSING	MISSING	PC466C
PC494C	С	MISSING	MISSING	PC494C
PC521C	С	MISSING	MISSING	PC521C
PC551C	С	MISSING	MISSING	PC551C
PC579C	С	MISSING	MISSING	PC579C

#### U-O-S BLOCK SECTION

BLOCK: HEATER MODEL: HEATER

~~				
INLET STREAM:	RX-EFFLU			
OUTLET STREAM:	COLMFEED			
PROPERTY OPTION SET:	GRAYSON	SCATCHARD-HILDEBRAND	1	REDLICH-KWONG
FREE WATER OPTION SET:	SYSOP12	ASME STEAM TABLE		
SOLUBLE WATER OPTION:	CORR SOLUI	BILITY DATA		

#### *** MASS AND ENERGY BALANCE ***

	IN	OUT	RELATIVE
DIFF.			
TOTAL BALANCE MOLE(KMOL/HR) 0.000000E+00	2734.57	2734.57	
MASS(KG/HR )	271794.	271794.	
0.000000E+00 ENTHALPY(MMKCAL/H) 0.834099E-01	-46.0002	-42.1633	-

*** INPUT DATA ***

TWO PHASE TP FLASH FREE WATER CONSIDERED		
SPECIFIED TEMPERATURE	С	489.000
SPECIFIED PRESSURE	KG/SQCM	3.80000
MAXIMUM NO. ITERATIONS		30
CONVERGENCE TOLERANCE		0.000100000

#### *** RESULTS ***

.

OUTLET TEMPERATURECOUTLET PRESSUREKG/SQCMHEAT DUTYMMKCAL/HROUTLET VAPOR FRACTIONOUTLET:1ST LIQUID/TOTAL LIQUIDPRESSURE-DROP CORRELATION PARAMETER

489.00 3.8000 3.8369 1.0000 1.0000 0.00000E+00

BLOCK:	MAINCOL	MODEL:	PETROFR	AC			
	ST	REAM	COLUM	IN	STAGE	STREAN	1 TYPE
INLET	s:						
	RI	CHSO	MAIN	COLUMN	9	MATER	RIAL
	CC	LMFEED	MAIN	COLUMN	17	MATER	RIAL
	BC	TMSTM	MAIN	COLUMN	18	MATER	RIAL
	HN	I-STM	HN-ST	RIP	2	MATER	IAL
	LC	CO-STM	LCO-S	TRI	2	MATER	RIAL
OUTLE	TS:						
	 P-	WETGAS	MAIN	COLUMN	1	MATE	RIAL
	P-	GASO	MAIN	COLUMN	1	MATE	ÌAI
	- P-	-CLO	MAIN	COLUMN	18	MATER	RIAL
	SW	WATER	MAIN	COLUMN	1	MATER	RIAL
	P-	-LCO	LCO-S	TRI	2	MATER	RIAL
	-	-HN	HN-SI		2	MATER	RIAL
	-						

PROPERTY OPTION SET: GRAYSON SCATCHARD-HILDEBRAND / REDLICH-KWONG FREE WATER OPTION SET: SYSOP12 ASME STEAM TABLE SOLUBLE WATER OPTION: CORR SOLUBILITY DATA

***	* MASS AND ENERGY IN	BALANCE *** OUT	RELATIVE DIFF.
TOTAL BALANCE MOLE(KMOL/HR) MASS(KG/HR)	3042.72 304794.	3042.72 304794.	-0.149454E-15 0.000000E+00
ENTHALPY (MMKCAL/H)	-61.2774	-124.957	0.509613

FREE WATER CALCULATIONS PERFORMED

**** INPUT PARAMETERS ****

NUMBER OF	STRIPPERS	2
		2
NUMBER OF	PUMPAROUNDS	4
		•
DEGREE OF	DAMPING	NONE
	5	nond

HYDRAULIC PARAMETER CALCULATI MAXIMUM NO. OF OUTSIDE LOOP I MAXIMUM NO. OF INSIDE LOOP IT MAXIMUM NO. OF FLASH ITERATIO FLASH TOLERANCE COLUMN CONVERGENCE TOLERANCE	TERATIONS ERATIONS	NO 25 10 50 0.000100000 0.000100000
BLOCK: MAINCOL MODEL: PETROFRA	C (CONTINUED)	
**************************************		
**** COLUMN SPECIFICATIONS	***	
NUMBER OF STAGES CONDENSER TEMPERATURE CONDENSER DUTY NO REBOILER	C MMKCAL/H	18 40.0000 -22.0000
**** PUMPAROUND SPECIFICATIO	NS ****	
PUMPAROUND HN : DRAW STAGE RETURN STAGE FLOW	KG/HR	4 3 386,000.
DELTA TEMPERATURE	С	-47.0000
PUMPAROUND LCO : DRAW STAGE RETURN STAGE FLOW DELTA TEMPERATURE	KG/HR C	- 10 9 230,000. -66.0000
PUMPAROUND CLO : DRAW STAGE RETURN STAGE FLOW DELTA TEMPERATURE	KG/HR C	17 16 200,000. -104.000
PUMPAROUND HCO : DRAW STAGE RETURN STAGE FLOW DELTA TEMPERATURE	KG/HR C	14 13 145,000. -132.000
**** HEATERS ****		

STAGE 17 DUTY MMKCAL/H

-2.00000

**** PRESSURE SPECIFICATIONS ****

BLOCK: MAINCOL MODEL: PETROFRAC (CONTINUED) PRESSURE STAGE KG/SOCM 3.03323 1 2 3.48323 3.83323 18 **** SECTIONAL MURPHREE EFFICIENCY **** EFFICIENCY STAGE2 STAGE1 0.60000 18 1 ***** ****** HN-STRIP: ****** ***** **** **** COLUMN SPECIFICATIONS 2 NUMBER OF STAGES 4 DRAW STAGE FROM MAIN COLUMN 3 VAPOR OVERHEAD RETURN STAGE TO MAIN COLUMN 19,600.0 BOTTOMS RATE KG/HR NO REBOILER **** SECTIONAL MURPHREE EFFICIENCY **** EFFICIENCY STAGE2 STAGE1 0.60000 2 1 ******* LCO-STRI: ****** **** **** COLUMN SPECIFICATIONS 2 NUMBER OF STAGES DRAW STAGE FROM MAIN COLUMN 10 VAPOR OVERHEAD RETURN STAGE TO MAIN COLUMN 9 85,400.0 KG/HR BOTTOMS RATE NO REBOILER **** SECTIONAL MURPHREE EFFICIENCY **** STAGE1 EFFICIENCY STAGE2 0.60000 1 2 BLOCK: MAINCOL MODEL: PETROFRAC (CONTINUED) ******** RESULTS ********

NO. TEMPERATURE PRESSURE VFRAC NAME STAGE DRAW RETURN C KG/SQCM 3 96.6353 3.5270 0.0 HN 4 1 180.0235 3.6582 0.0 9 2 LCO 10 3.8114 16 0.0 267.0000 3 17 CLO3.7457 14 · 225.1680 0.0 13 4 HCO STDVOL FLOW DUTY NO. MASS FLOW MOLE FLOW MMKCAL/H CUM/HR KG/HR KMOL/HR -10.1859 485.5117 3.8600+05 1 3081.0063 2.3000+05 255.3759 -8.8722 2 1126.6082 2.0000+05 200.7546 -12.97773 584.9568 148.7244 -11.6911 473.9612 1.4500+05 4 CONNECTING STREAMS BETWEEN MAIN COLUMN / HN-STRIP **** FROM/TO STAGE TEMPERATURE PRESSURE VFRAC NO. TYPE KG/SQCM (MAIN COLUMN) C · 4 143.6353 3.5270 0.0 STRIPPER FEED 1 139.9287 3.5051 VAPOR OVERHEAD 3 1.0000 2

PUMPAROUND CONDITIONS (AT COOLER OUTLET)

NO.	MOLE FLOW KMOL/HR	MASS FLOW KG/HR	STDVOL FLOW CUM/HR	DUTY MMKCAL/H
1	171.7479	2.1517+04	27.0644	
2	60.9682	2697.1391	3.4332	

#### BLOCK: MAINCOL MODEL: PETROFRAC (CONTINUED)

* * * *	CONNECTING	STREAMS	BETWEEN	MAIN	COLUMN	1	LCO-STRI	* * * *
		•						

NO.	TYPE	FROM/TO STAGE	TEMPERATURE	PRESSURE	VFRAC
		(MAIN COLUMN)	С	KG/SQCM	
1	STRIPPER FEED	10	246.0235	3.6582	0.0
2	VAPOR OVERHEAD	) [.] 9	242.1660	. 3.6364	1.0000

NO.	MOLE FLOW	MASS FLOW	STDVOL FLOW	DUTY
	KMOL/HR	KG/HR	CUM/HR	MMKCAL/H
1	455.9217	9.3078+04	103.3468	
2	177.4121	9892.6011	11.6544	-

#### '*** MANIPULATED VARIABLES ****

CONDENSER DUTY OF MAIN COLUMN MMKCAL/H

-15.3742

#### EXCH DUTY FOR STAGE 17 OF MAIN COLUMN MMKCAL/H

-4.57896

#### * * * * DESIGN SPECIFICATIONS ****

NO	SPEC-TYPE	QUALIFIERS		UNIT	SPECIFIED	ABSOLUTE
	•				VALUE	ERROR
1	TEMP	COLUMN: STAGE:	MAIN COLUMN 2	С	110.00	0.38992E-04
2	TEMP	COLUMN: STAGE:	MAIN COLUMN 17	С	371.00	-0.29169E-04

•

BLOCK: MAINCOL MODEL: PETROFRAC (CONTINUED)

***** ****** MAIN COLUMN : ****** *****

• .

TOP STAGE TEMPERATURE	С	40.0000
BOTTOM STAGE TEMPERATURE	С	370.986
TOP STAGE LIQUID FLOW	KMOL/HR	842.684
BOTTOM STAGE LIQUID FLOW	KMOL/HR	266.326
BOTTOM STAGE VAPOR FLOW	KMOL/HR	0.45561
MOLAR REFLUX RATIO (ORGANIC PHA	ASE)	2.1380
CONDENSER DUTY (W/O SUBCOOL)	MMKCAL/H	-15.3741
NO REBOILER		
HEAT DUTY FOR STAGE 17	MMKCAL/H	-4.57896
RATE OF FREE WATER DECANTED	KMOL/HR	500.941
FREE WATER REFLUX RATIO		0.0

**** PROFILES ****

STACE	TEMPERATURE	PRESSURE		THALPY AL/MOL	
011100					HEAT DUTY
	С	KG/SQCM	LIQUID	VAPOR	MMKCAL/H
1	40.000	3.0332	-40,421	-21.710	-15.3740
2	110.00	3.4832	-45.111	-30.820	10.5740
3	123.18	3.5051	-45.614	-31.265	10 1050
4	143.64	3.5270	-44.588		-10.1858
5				-31.024	
	173.53	3.5489	-43.252	-30.487	
6	187.65	3.5707	-42.647	-29.933	
8	207.46	3.6145	-44.134	-29.032	
9	215.85	3.6364	-50.819	-28.872	-8.8722
10	246.02	3.6582	-50.320	-27.096	0.0722
11	302.03	3.6801	-58.081	-25.261	
12	321.03	3.7020	-60.316	-24.746	
13	322.26	3.7239	-62.155	-25.012	-11.6911
14	357.17	3.7457	-57.314	-24.054	
15	382.46	3.7676	-54.782	-22.873	
16	394.79	3.7895	-54.351	-21.970	-12.9777
17	371.00	3.8114	-59.722	-30,802	-4.5789
18	370.99	3.8332	-59.756	-38.134	** 5705

.

**** MOLAR FLOW PROFILES ****

STAG		/ RATE DL/HR		FEED RATE KMOL/HR		PRODUCT RATE KMOL/HR
	LIQUID	VAPOR	LIQUID	VAPOR	MIXED	LIQUID VAPOR
1	842.7	1245.				975.8991 1244.9548
2	326.4	2589.				
3	3907.	2547.	3081.0063	60.9682		
4	4077.	2986.				3252.7541
5	775.8	3156.				
6	696.0	3107.			•	•
8	514.9	2933.				
9	2029.	2847.	1268.2316	177.4120		
10	1856.	2915.				1582.5298
11	167.2	2742.				
12	176.5	2636.				
13	822.1	2645.	473.9612			
14	841.0	2817.				473.9612
15	317.4	2836.				
16	851.1	2786.	584.9567	2734.5679		
17	851.5	0.5668E-01				584.9567
18	266.3	0.4556			0.2775	266.3256

,

.

**** MASS FLOW PROFILES ****

STAC	GE FLOW KG/I	RATE IR	. ,	FEED RATE KG/HR		PRODUCT RATE KG/HR
	LIQUID	VAPOR	LIQUID	VAPOR	MIXED	LIQUID VAPOR
1	0.7311E+05	0.5846E+05				.50232+05 .58462+05
2	0.3666E+05	0.1406E+06				
3	0.4771E+06	0.1454E+06 \	.38600+06	2697.1390		
4	0.5108E+06	0.1971E+06				.40751+06
5	0.1055E+06	0.2308E+06				
6	0.1003E+06	0.2330E+06				
8	0.8525E+05	0.2195E+06				
9	0.3893E+06	0.2128E+06	.26000+06	9892.6010		
10	0.3788E+06	0.2469E+06				.32308+06
11	0.4354E+05	0.2365E+06				
12	0.5013E+05	0.2242E+06				
13	0.2431E+06	0.2308E+06	.14500+06			
14	0.2573E+06	0.2788E+06				.14500+06
15	0.1030E+06	0.2930E+06				
16	0.2911E+06	0.2837E+06	.20000+06	.27179+06		
	0.2911E+06	3.975	•			.20000+06
18	0.9110E+05	24.95			5.0000	.91099+05

**** STANDARD LIQUID VOLUME FLOW PROFILES ****

STAG	- 100	RATE		FEED RATE		PRODUCT	
	CUM	/ HR		CUM/HR		CUM/H	R
1	LIQUID	VAPOR	LIQUID	VAPOR	MIXED	LIQUID	VAPOR
T	102.8	101.5				66.9755	101.4936
2	47.54	213.3					
3	603.7	216.0	485.5116	3.4331			
4	642.5	283.2				512.5760	
5	129.6	322.0					

<pre>6 121.3 8 99.36 9 438.0 10 420.6 11 46.04 12 52.16 13 250.8 14 263.9 15 104.4 16 292.2 17 292.2 18 91.44</pre>	321.7 301.5 291.5 330.0 312.6 296.8 302.9 352.8 365.9 355.1 0.5105E-02 0.3127E-01	288.4454 148.7244 200.7546		: •	358.7227 148.7244 200.7546 91.4366	
BLOCK: MAINCO	L MODEL: PEI	ROFRAC (CO	NTINUED)			
***** HN-S	**************************************					
TOP STAGE L BOTTOM STAG	E TEMPERATURE JQUID FLOW E LIQUID FLOW E VAPOR FLOW	KMO KMO	DL/HR DL/HR DL/HR		139.929 136.015 163.211 154.076 52.4309	
**** PROFI	LES ****					
STAGE TEMPERAT C	KG/SQCM	l LI	QUID	MOL VAPOR	HEAT DUTY MMKCAL/H	
1 139.93 2 136.02	3.5051 3.5051	-45. -46.		-48.037 -52.475		
**** MOLAR	FLOW PROFILE	S ****				
LIQUID 1 163.2	DL/HR VAPOR 60,97		FEED RATE KMOL/HR VAPOR		~	IR
2 154.1	52.43 FLOW PROFILES		43.2965	5	154.0762	
2 154.1 **** MASS STAGE FLOW KG/ LIQUID 1 0.2060E+05 2 0.1960E+05	52.43 FLOW PROFILES RATE HR VAPOR 2697.	LIQUID .21517+05	43.2965 FEED RATE KG/HR VAPOR 780.0000	MIXED	154.0762 PRODUCT KG/HR LIQUID	RATE

•

.

LIQUID VAPOR 1 25.76 3.433	LIQUID 27.0644			LIQUID	VAPOR 3.4331
2 24.41 2.126		0.7815		24.4127	
BLOCK: MAINCOL MODEL: H	PETROFRAC (CO	ONTINUED)			
**************************************	* * *				
TOP STAGE TEMPERATURE BOTTOM STAGE TEMPERATU TOP STAGE LIQUID FLOW BOTTOM STAGE LIQUID FI BOTTOM STAGE VAPOR FLO NO REBOILER	LOW KM0	OL/HR OL/HR OL/HR		242.166 236.981 426.308 401.461 147.799	
**** PROFILES ****					
STAGE TEMPERATURE PRESS	SUDE	ENTHA:	LPY MOL	HEAT DUT	v
C KG/S		IQUID	VAPOR	MMKCAL/I	
1       242.17       3.630         2       236.98       3.630		.130 .731	-46.971 -51.523		
**** MOLAR FLOW PROFI	[LES ****				
STAGE         FLOW RATE KMOL/HR           LIQUID         VAPOR           1         426.3         177.4           2         401.5         147.8	LIQUID 455.9216		MIXED	PRODUCT KMOL/J LIQUID 401.4607	
**** MASS FLOW PROFII	JES ****				
STAGE FLOW RATE KG/HR LIQUID VAPOR 1 0.8915E+05 9893. 2 0.8540E+05 5962.	LIQUID .93078+05	FEED RATE KG/HR VAPOR 2215.0000	MIXED	PRODUCT KG/HR LIQUID .85400+05	
**** STANDARD LIQUID	VOLUME FLOW	PROFILES	* * * *		
STAGE FLOW RATE CUM/HR		FEED RATE CUM/HR		PRODUCT CUM/H	
1 98.41 11.65 2 93.91 6.722		VAPOR 2.2192		LIQUID 93.9117	VAPOR 11.6544
BLOCK: MIXER MODEL: N	1IXER				
INLET STREAMS:	F-LPG F-HN	F-DRYGAS F-LCO	F-INERTS F-CLO	F-STEAM	F-GASO

OUTLET STREAM: PROPERTY OPTION SET: FREE WATER OPTION SET SOLUBLE WATER OPTION:	GRAYSON : SYSOP12	SCATCHARD- ASME STEAM	1 TABLE	/ REDLICH-H	WONG				
		D DUDDCV DAT	ANCE ***		I				
**	* MASS AN	D ENERGY BAI							
		IN	OUT	RELA.	TIVE DIFF.				
TOTAL BALANCE									
MOLE (KMOL/HR )	2	734.57	2734.57	0.00	00000E+00				
MASS (KG/HR )	2	71794.	271794.	0.00	D0000E+00				
ENTHALPY (MMKCAL/H	) -4	6.0002	-46.0002	0.30	08930E-15				
*** INPUT DATA ***         TWO PHASE FLASH         FREE WATER CONSIDERED         MAXIMUM NO. ITERATIONS       30         CONVERGENCE TOLERANCE       0.000100000         OUTLET PRESSURE:       MINIMUM OF INLET STREAM PRESSURES         BOTMSTM COLMFEED F-CLO F-DRYGAS F-GASO									
BOTMSTM COLMFEED F-CLO	F-DRYGAS F	-GASO							
			•						
STREAM ID		COLMFEED		F-DRYGAS	F-GASO				
FROM :		HEATER							
то :	MAINCOL	MAINCOL	MIXER	MIXER	MIXER				
SUBSTREAM: MIXED									
PHASE:	VAPOR	VAPOR	LIQUID	VAPOR	VAPOR				
COMPONENTS: KMOL/HR									
WATER	0.2775	486.6600		0.0					
02	0.0	0.0	0.0	0.0	0.0				
	0.0	43.1400	0.0	0.0	0.0				
		. 4.4500		0.0	0.0				
CO2	0 0	6 6700	0 0	0.0	.0.0				
H2S	0.0	22.9102	0.0	22.9102	0.0				
H2	0 0	57 4936	0 0	57 4936	0 0				
METHANE	0.0	106.8248	0 0	106 8248	0.0				
	0.0	43.4896	0.0	43.4896	0.0				
ETHYLENE				55.5200					
ETHANE	0.0	55.5200	0.0		0.0				
PROPY-01	0.0	170.4854	0.0	0.0	0.0				
PROPA-01	0.0	84.4850	0.0	0.0	0.0				
ISOBU-01	0.0	190.0563	0.0	0.0	0.0				
ISOBU-02	0.0	101.2643	0.0	0.0	0.0				
N-BUT-01	0.0	28.4043	0.0	0.0	0.0				
1-PEN-01	0.0	0.0	0.0	0.0	0.0				
2-MET-01	0.0	0.0	0.0	0.0	0.0				
N-PEN-01	0.0	0.0	0.0	0.0	0.0				
PC36C	0.0	229.2091	0.0	0.0	227.3289				
PC58C	0.0	82.4746	0.0	0.0	79.8276				
PC72C	0.0	72.3803	0.0	0.0	69.4893				
PC86C	0.0	58.1901	0.0	0.0	54.8897				
PC100C	0.0	50.8024	0.0	0.0	46.0469				
PC115C	0.0	65.1515	0.0	0.0	59.3108				
PC128C	0.0	53.4760	0.0	0.0	45.3702				
PC142C	0.0	47.3977	0.0	0.0	28.3582				
PC156C	0.0	47.4430	0.0	0.0	20.2296				
PC170C	0.0	39.7848	0.0	0.0	19.0582				
	0.0	52.1040	0.0	0.0	T).0102				

.

PC184C	0.0	43.6537	0.0	0.0	9.1936
PC197C	0.0	33.5204	0.0	0.0	0.0
PC211C	0.0	28.3692	0.0	. 0.0	0.0
PC225C	0.0		0.0		
PC223C		26.8402		0.0	0.0
	0.0	22.3108	0.0	0.0	0.0
PC253C	0.0	22.0267	0.0	0.0	0.0
PC267C	0.0	23.1292	2.7075	0.0	0.0
PC280C	0.0	20.2128	2.8320	0.0	0.0
PC295C	0.0	17.2833	2.9783	0.0	0.0
PC309C	0.0	16.3152	3.1173	0.0	0.0
PC323C	0.0	16.5679	3.3119	0.0	0.0
PC336C	0.0	16.3213	3.6053	0.0	0.0
PC350C	0.0	14.5701	4.4017	0.0	0.0
PC364C	0.0	14.9531	5.9368	0.0	0.0
PC379C	0.0	19.5321	7.9916	0.0	0.0
PC392C	0.0	28.2368	13.4952	0.0	0.0
PC406C	0.0	25.9381	16.9140	0.0	0.0
PC420C	0.0	30.4949	21.8628		
PC444C .	0.0	74.0276		0.0	0.0
PC466C	0.0		72.0115	0.0	0.0
PC494C		52.0616	52.0616	0.0	0.0
PC521C	0.0	22.6281	22.6281	0.0	0.0
	0.0	9.3921	9.3921	0.0	0.0
PC551C	0.0	4.5402	4.5402	0.0	0.0
PC579C	0.0	3.3062	3.3062	0.0	. 0.0
PC594C	0.0	0.1736	0.1736	0.0	0.0
COMPONENTS: KG/HR	•		,		
WATER	5.0000	8767.3162	0.0	0.0	0.0
02	0.0	0.0	0.0	0.0	0.0
N2	0.0	1208.5015	0.0	0.0	0.0
СО	0.0	124.6463	0.0	0.0	0.0
CO2	0.0	293.5454	0.0	0.0	0.0
H2S	0.0	780.8215	0.0	780.8215	0.0
H2	0.0	115.9002	0.0	115.9002	0.0
METHANE	0.0	1713.7653	0.0	1713.7653	0.0
<b>ÉTHYLENE</b>	0.0	1220.0479	0.0	1220.0479	
ETHANE	0.0	1669.4651	0.0		0.0
PROPY-01	0.0	7174.1353		1669.4651	0.0
PROPA-01	0.0		0.0	0.0	0.0
ISOBU-01		3725.4942	0.0	0.0	0.0
ISOBU-02	0.0	1.0664+04	0.0	0.0	0.0
N-BUT-01	0.0	5885.8281	0.0	0.0	0.0
1-PEN-01	0.0	1650.9525	0.0	0.0	0.0
2-MET-01	0.0	0.0	0.0	0.0	0.0
N-PEN-01	0.0	0.0	0.0	0.0	0.0
PC36C	0.0	0.0	0.0	0.0	0.0
PC58C	0.0	1.6080+04	0.0	0.0	1.5948+04
	0.0	6577.4485	0.0	0.0	6366.3498
PC72C	0.0	6231.3081	0.0	0.0	
PC86C	.0.0	5385.5560	0.0	0.0	5982.4156
PC100C	0.0	5037.2614	0.0		5080.1030
PC115C	0.0	7128.1585	0.0	0.0	4565.7325
PC128C	0.0	6169.7710		0.0	6489.1294
PC142C	0.0	5746.4072	0.0	0.0	5234.5662
PC156C	0.0	6066.3415	0.0	0.0	3438.0949
PC170C	0.0	5410.6845	0.0	0.0	2586.6734
PC184C	0.0	6251.4774	0.0	0.0	2591.8916
PC197C	0.0	6251.4//4 5047.2959	0.0	0.0	1316.5783
	0.0	5041.2959	0.0	0.0	0.0

-

•						
PC211C	0.0	4521.6111	0.0	0.0	0.0	
PC225C	0.0	4522.1851	0.0	0.0	0.0	
PC239C	0.0	3958.4152	0.0	. 0.0	0.0	
PC253C	0.0	4129.4123	0.0	0.0	0.0	
	0.0	4571.4548	535.1375	0.0	0.0	
PC267C		4192.8995		0.0	0.0	
PC280C	0.0		648.3049	0.0	0.0	
PC295C	0.0	3762.1355		0.0	0.0	
PC309C	0.0	3739.9337	714.5782	•		
PC323C	0.0	3996.3759	798.8673	0.0	0.0	
PC336C	0.0	4134.1163	913.2151	0.0	0.0	
PC350C	0.0	3870.5474	1169.3166	0.0	0.0	
PC364C	0.0	4165.1326	1653.6708	0.0	0.0	
PC379C	0.0	5712.3416	2337.2150	0.0	0.0	
PC392C	0.0	8609.8524	4114.8920	0.0	0.0	
PC406C	0.0	8253.5137	5382.0550	0.0	0.0	
PC420C	0.0	1.0125+04	7258.8286	0.0	0.0	
	0.0	2.6316+04	2.5600+04	0.0	0.0	
PC444C	0.0	1.9741+04	1.9741+04	0.0	0.0	
PC466C		9277.1177	9277.1177	0.0	0.0	
PC494C	0.0	4140.2859	4140.2859	0.0	0.0	
PC521C	0.0			0.0	0.0	
PC551C	0.0	2157.8056	2157.8056	0.0	0.0	
PC579C	0.0	1679.6020	1679.6020			
PC594C	0.0	91.2791	91.2791	0.0	0.0	
TOTAL FLOW:						
KMOL/HR	0.2775	2734.5680	253.2677	286.2382	659.1028	
KG/HR	5.0000	2.7179+05	8.8800+04	5500.0000	5.9600+04	
CUM/HR	2.0498	4.5860+04	137.4098	4869.8706	1.1063+04	
STATE VARIABLES:					•	
TEMP C	180.0000	489.0000	489.0000	489.0000	489.0000	
PRES KG/SQCM	5.0332	3.8000	3.8000	3.8000	3.8000	
	1.0000	1.0000	0.0	1.0000	1.0000	
VFRAC	0.0	0.0	1.0000	0.0	0.0	
LFRAC	0.0	0.0	0.0	0.0	0.0	
SFRAC	0.0	0.0	0.0	0.0	0.0	
ENTHALPY:		15 4104	-32.8284	2 2211	-12.3265	
KCAL/MOL	-56.6255	-15.4184		-3.2211		
KCAL/KG	-3143.1933	-155.1276	-93.6303	-167.6373	-136.3155	
MMKCAL/HR	-1.5716-02	-42.1633	-8.3145	-0.9220	-8.1245	
ENTROPY:						
CAL/MOL-K	-10.5631	-77.9309	-334.5822	-4.7294	-81.8867	
CAL/GM-K	-0.5863	-0.7841	-0.9543	-0.2461	-0.9056	
DENSITY:	0.0000				/	
MOL/CC	1.3540-04	5.9629-05	1.8432-03	5.8777-05	5.9579-05	
GM/CC	2.4393-03	5.9266-03	0.6462	1.1294-03	5.3875-03	
	18.0153	99.3919	350.6172	19.2148	90.4260	
AVG MW	18.0153	99.3919	550.6172	19.2140	90.4260	
MIXED SUBSTREAM	1 PROPERTIES:					
*** DRY TOTAL	* * *					
TBPCRV C					_	
0.0	MISSING	MISSING	269.9052	MISSING	-3.6472	
<b>5.0000</b> 👘	MISSING	MISSING	341.1480	MISSING	17.7517	
10.0000	MISSING	MISSING	379.5720	MISSING	28.5974	
30.0000	MISSING	MISSING	425.6863	MISSING	53.9832	
50.0000 8	MISSING	MISSING	448.8261	MISSING	80.0489	
70.0000	MISSING	MISSING	465.8874	MISSING	113.1754	
90.0000	MISSING	MISSING	504.1190	MISSING	149.2895	
	MISSING	MISSING	531.8456	MISSING	165.2697	
95.0000 🔮	MISSING	MISSING	001.0400	UTOOTING	103.209/	

. .

.

ĺ

100.0000	·	MISSING	MISSING	578.7180	MISSING	183.7908
D86CRV C						
0.0		MISSING	MISSING	301.9786	MISSING	35.3901
5.0000		MISSING	MISSING	357.2253	MISSING	48.0634
10.0000	-f	MISSING	MISSING	381.7585	MISSING	53.2924
30.0000	4	MISSING	MISSING	413.3319	MISSING	67.4975
50.0000	24	MISSING	MISSING	427.8555	MISSING	84.2539
70.0000	20	MISSING	MISSING	439.1536	MISSING	109.0032
90.0000	CNO CNO	MISSING	MISSING	471.8228	MISSING	139.4657
95.0000	14 14	MISSING	MISSING	501.8169	MISSING	155.1754
100.0000	olo Ol	MISSING	MISSING	531.8110	MISSING	170.8852
D1160CRV C						
0.0	00	MISSING	MISSING	142.8114	MISSING	-62.6447
5.0000	010	MISSING	MISSING	204.5812	MISSING	-52.8892
10.0000	00	MISSING	MISSING	234.2956	MISSING	-49.2055
30.0000	90	MISSING	MISSING	269.7146	MISSING	-33.3548
50.0000	00	MISSING	MISSING	286.4154	MISSING	-16.8899
70.0000	00	MISSING	MISSING	301.4526	MISSING	8.7623
90.0000	90	MISSING	MISSING	335.4968	MISSING	37.0674
95.0000	90	MISSING	MISSING	360.4927	MISSING	49.7069
100.0000	ojo	MISSING	MISSING	403.3463	MISSING	64.4453
VLSTDMX BBL/DA	Y	MISSING	5.0324+04	1.3408+04	2779.8163	1.2391+04
APISTD		MISSING	47.9602	9.7394	300.8602	62.9825
SGSTD		MISSING	0.7885	1.0018	0.3272	0.7276
WAT		MISSING	11.1501	10.7581	18.4366	11.8598

## F-HN F-INERTS F-LCO F-LPG F-STEAM

STREAM ID F-HN F-INERTS F-LCO F-LPG F-STEAM FROM : ____ ____ ____ ----____ TO : MIXER MIXER MIXER MIXER MIXER SUBSTREAM: MIXED VAPOR VAPOR VAPOR VAPOR PHASE: VAPOR COMPONENTS: KMOL/HR WATER 0.0 0.0 0.0 0.0 486.6600 02 0.0 0.0 0.0 0.0 0.0 N2 0.0 43.1400 0.0 0.0 0.0 со 4.4500 0.0 0.0 0.0 0.0 CO2 6.6700 0.0 0.0 0.0 0.0 H2S 0:0 0.0 0.0 0.0 0.0 H2 0.0 0.0 0.0 0.0 0.0 METHANE 0.0 0.0 0.0 0.0 0.0 ETHYLENE 0.0 0.0 0.0 0.0 0.0 ETHANE 0.0 0.0 0.0 0.0 0.0 PROPY-01 0.0 0.0 0.0 170.4854 0.0 PROPA-01 0.0 0.0 0.0 84.4850 0.0 ISOBU-01 0.0 0.0 0.0 190.0563 0.0 ISOBU-02 0.0 0.0 0.0 101.2643 0.0 N-BUT-01 0.0 0.0 0.0 28.4043 0.0 1-PEN-01 0.0 0.0 0.0 0.0 0.0 2-MET-01 0.0 0.0 0.0 0.0 0.0 N-PEN-01 0.0 0.0 0.0 0.0 0.0 PC36C 1.8802 0.0 0.0 0.0 0.0 PC58C 2.6470 0.0 0.0 0.0 0.0

•						
PC72C	2.8910	0.0	0.0	0.0	0.0	
PC86C	3.3004	0.0	0.0	0.0	0.0	
PC100C	4.7555	0.0	0.0	0.0	0.0	
PC115C	5.8407	0.0	0.0	0.0	0.0	
PC128C	8.1058	0.0	0.0	0.0	0.0	
PC142C	14.8091	0.0	4.2304	0.0	0.0	
PC156C	19.7798	0.0	7.4336	0.0	0.0	
PC170C	11.3810	0.0	9.3456	0.0	0.0	
PC184C	17.6091	0.0	16.8511	0.0	0.0	
PC197C	16.2145	0.0	17.3059	0.0	0.0	
PC211C	11.1528	0.0	17.2165	0.0	0.0	
PC225C	9.6517	0.0	17.1885	0.0	0.0	
PC239C	4.2013	0.0	18.1096	0.0	0.0	
PC253C	3.3789	0.0	18.6477	0.0	0.0	
PC267C	3.3056	0.0	17.1161	0.0	0.0	
PC280C	1.8576	0.0	15.5232	0.0	0.0	
PC295C	0.0	0.0	14.3050	0.0	0.0	
PC309C	0.0	0.0	13.1979	0.0	0.0	
PC323C	0.0	0.0	13.2560	0.0	0.0	
PC336C	0.0	0.0	12.7159	0.0	0.0	
PC350C	0.0	0.0	10.1684	0.0	0.0	
PC364C	0.0	0.0	9.0163 11.5405	0.0 0.0	0.0 0.0	
PC379C	0.0 0.0	0.0 0.0	14.7416	0.0	0.0	
PC392C	0.0	0.0	9.0240	0.0	0.0	
PC406C	0.0	0.0	8.6321	0.0	0.0	
PC420C PC444C	0.0	0.0	2.0161	0.0	0.0	
PC444C PC466C	0.0	0.0	0.0	0.0	0.0	
PC494C	0.0	0.0	0.0	0.0	0.0	
PC521C	0.0					
	0.0	0.0	0.0	0.0	0.0	
		0.0 0.0	0.0 0.0	0.0 0.0	0.0 0.0	
PC551C	0.0	0.0 0.0	0.0 0.0 0.0			
	0.0	0.0	0.0	0.0	0.0	
PC551C PC579C PC594C	0.0 0.0	0.0 0.0	0.0 0.0	0.0 0.0	0.0 0.0	
PC551C PC579C PC594C COMPONENTS: KG/HR	0.0 0.0 0.0	0.0 0.0 0.0	0.0 0.0 0.0	0.0 0.0 0.0	0.0 0.0 0.0	
PC551C PC579C PC594C COMPONENTS: KG/HR WATER	0.0 0.0 0.0	0.0 0.0 0.0	0.0 0.0 0.0	0.0 0.0 0.0	0.0 0.0 0.0 8767.3162	
PC551C PC579C PC594C COMPONENTS: KG/HR WATER O2	0.0 0.0 0.0 0.0	0.0 0.0 0.0 0.0	0.0 0.0 0.0 0.0	0.0 0.0 0.0 0.0	0.0 0.0 0.0 8767.3162 0.0	
PC551C PC579C PC594C COMPONENTS: KG/HR WATER O2 N2	0.0 0.0 0.0 0.0 0.0 0.0	0.0 0.0 0.0 0.0 1208.5015	0.0 0.0 0.0 0.0 0.0 0.0	0.0 0.0 0.0 0.0 0.0 0.0	0.0 0.0 0.0 8767.3162 0.0 0.0	
PC551C PC579C PC594C COMPONENTS: KG/HR WATER O2 N2 CO	0.0 0.0 0.0 0.0 0.0 0.0 0.0	0.0 0.0 0.0 0.0 1208.5015 124.6463	0.0 0.0 0.0 0.0 0.0 0.0 0.0	0.0 0.0 0.0 0.0 0.0 0.0 0.0	0.0 0.0 0.0 8767.3162 0.0 0.0 0.0	
PC551C PC579C PC594C COMPONENTS: KG/HR WATER O2 N2 CO CO2	0.0 0.0 0.0 0.0 0.0 0.0 0.0 0.0	0.0 0.0 0.0 1208.5015 124.6463 293.5454	0.0 0.0 0.0 0.0 0.0 0.0 0.0 0.0	0.0 0.0 0.0 0.0 0.0 0.0 0.0 0.0	0.0 0.0 0.0 8767.3162 0.0 0.0 0.0 0.0	
PC551C PC579C PC594C COMPONENTS: KG/HR WATER O2 N2 CO CO2 H2S	0.0 0.0 0.0 0.0 0.0 0.0 0.0 0.0 0.0	0.0 0.0 0.0 1208.5015 124.6463 293.5454 0.0	0.0 0.0 0.0 0.0 0.0 0.0 0.0 0.0 0.0	0.0 0.0 0.0 0.0 0.0 0.0 0.0 0.0 0.0	0.0 0.0 0.0 8767.3162 0.0 0.0 0.0 0.0 0.0	
PC551C PC579C PC594C COMPONENTS: KG/HR WATER O2 N2 CO CO2 H2S H2	0.0 0.0 0.0 0.0 0.0 0.0 0.0 0.0 0.0 0.0	0.0 0.0 0.0 1208.5015 124.6463 293.5454	0.0 0.0 0.0 0.0 0.0 0.0 0.0 0.0	0.0 0.0 0.0 0.0 0.0 0.0 0.0 0.0	0.0 0.0 0.0 8767.3162 0.0 0.0 0.0 0.0	
PC551C PC579C PC594C COMPONENTS: KG/HR WATER O2 N2 CO CO2 H2S	0.0 0.0 0.0 0.0 0.0 0.0 0.0 0.0 0.0	0.0 0.0 0.0 1208.5015 124.6463 293.5454 0.0 0.0	0.0 0.0 0.0 0.0 0.0 0.0 0.0 0.0 0.0 0.0	0.0 0.0 0.0 0.0 0.0 0.0 0.0 0.0 0.0 0.0	0.0 0.0 0.0 8767.3162 0.0 0.0 0.0 0.0 0.0 0.0 0.0	
PC551C PC579C PC594C COMPONENTS: KG/HR WATER O2 N2 CO CO2 H2S H2 METHANE	0.0 0.0 0.0 0.0 0.0 0.0 0.0 0.0 0.0 0.0	$\begin{array}{c} 0.0\\ 0.0\\ 0.0\\ 0.0\\ 1208.5015\\ 124.6463\\ 293.5454\\ 0.0\\ 0.0\\ 0.0\\ 0.0\\ \end{array}$	0.0 0.0 0.0 0.0 0.0 0.0 0.0 0.0 0.0 0.0	0.0 0.0 0.0 0.0 0.0 0.0 0.0 0.0 0.0 0.0	0.0 0.0 0.0 8767.3162 0.0 0.0 0.0 0.0 0.0 0.0 0.0 0.0 0.0	
PC551C PC579C PC594C COMPONENTS: KG/HR WATER O2 N2 CO CO2 H2S H2 METHANE ETHYLENE	0.0 0.0 0.0 0.0 0.0 0.0 0.0 0.0 0.0 0.0	$\begin{array}{c} 0.0\\ 0.0\\ 0.0\\ 0.0\\ 1208.5015\\ 124.6463\\ 293.5454\\ 0.0\\ 0.0\\ 0.0\\ 0.0\\ 0.0\\ 0.0\\ 0.0\\ 0.$	0.0 0.0 0.0 0.0 0.0 0.0 0.0 0.0 0.0 0.0	0.0 0.0 0.0 0.0 0.0 0.0 0.0 0.0 0.0 0.0	0.0 0.0 0.0 8767.3162 0.0 0.0 0.0 0.0 0.0 0.0 0.0 0.0 0.0 0.	
PC551C PC579C PC594C COMPONENTS: KG/HR WATER O2 N2 CO CO2 H2S H2 METHANE ETHYLENE ETHANE PROPY-01 PROPA-01	0.0 0.0 0.0 0.0 0.0 0.0 0.0 0.0 0.0 0.0	$\begin{array}{c} 0.0\\ 0.0\\ 0.0\\ 0.0\\ 1208.5015\\ 124.6463\\ 293.5454\\ 0.0\\ 0.0\\ 0.0\\ 0.0\\ 0.0\\ 0.0\\ 0.0\\ 0.$	$\begin{array}{c} 0.0\\ 0.0\\ 0.0\\ 0.0\\ 0.0\\ 0.0\\ 0.0\\ 0.0$	0.0 0.0 0.0 0.0 0.0 0.0 0.0 0.0 0.0 0.0	$\begin{array}{c} 0.0\\ 0.0\\ 0.0\\ 0.0\\ \end{array}$ $\begin{array}{c} 8767.3162\\ 0.0\\ 0.0\\ 0.0\\ 0.0\\ 0.0\\ 0.0\\ 0.0\\ 0.$	
PC551C PC579C PC594C COMPONENTS: KG/HR WATER O2 N2 CO CO2 H2S H2 METHANE ETHYLENE ETHYLENE ETHANE PROPY-01 PROPA-01 ISOBU-01	$\begin{array}{c} 0.0\\ 0.0\\ 0.0\\ 0.0\\ 0.0\\ 0.0\\ 0.0\\ 0.0$	$\begin{array}{c} 0.0\\ 0.0\\ 0.0\\ 0.0\\ 1208.5015\\ 124.6463\\ 293.5454\\ 0.0\\ 0.0\\ 0.0\\ 0.0\\ 0.0\\ 0.0\\ 0.0\\ 0.$	$\begin{array}{c} 0.0\\ 0.0\\ 0.0\\ 0.0\\ 0.0\\ 0.0\\ 0.0\\ 0.0$	$\begin{array}{c} 0.0\\ 0.0\\ 0.0\\ 0.0\\ 0.0\\ 0.0\\ 0.0\\ 0.0$	$\begin{array}{c} 0.0\\ 0.0\\ 0.0\\ 0.0\\ \end{array}$ $\begin{array}{c} 8767.3162\\ 0.0\\ 0.0\\ 0.0\\ 0.0\\ 0.0\\ 0.0\\ 0.0\\ 0.$	
PC551C PC579C PC594C COMPONENTS: KG/HR WATER O2 N2 CO CO2 H2S H2 METHANE ETHYLENE ETHYLENE ETHANE PROPY-01 PROPA-01 ISOBU-01 ISOBU-02	$\begin{array}{c} 0.0\\ 0.0\\ 0.0\\ 0.0\\ 0.0\\ 0.0\\ 0.0\\ 0.0$	$\begin{array}{c} 0.0\\ 0.0\\ 0.0\\ 0.0\\ 1208.5015\\ 124.6463\\ 293.5454\\ 0.0\\ 0.0\\ 0.0\\ 0.0\\ 0.0\\ 0.0\\ 0.0\\ 0.$	$\begin{array}{c} 0.0\\ 0.0\\ 0.0\\ 0.0\\ 0.0\\ 0.0\\ 0.0\\ 0.0$	$\begin{array}{c} 0.0\\ 0.0\\ 0.0\\ 0.0\\ 0.0\\ 0.0\\ 0.0\\ 0.0$	$\begin{array}{c} 0.0\\ 0.0\\ 0.0\\ 0.0\\ \end{array}$ $\begin{array}{c} 8767.3162\\ 0.0\\ 0.0\\ 0.0\\ 0.0\\ 0.0\\ 0.0\\ 0.0\\ 0.$	
PC551C PC579C PC594C COMPONENTS: KG/HR WATER O2 N2 CO CO2 H2S H2 METHANE ETHYLENE ETHANE PROPY-01 PROPA-01 ISOBU-01 ISOBU-02 N-BUT-01	$\begin{array}{c} 0.0\\ 0.0\\ 0.0\\ 0.0\\ 0.0\\ 0.0\\ 0.0\\ 0.0$	$\begin{array}{c} 0.0\\ 0.0\\ 0.0\\ 0.0\\ 1208.5015\\ 124.6463\\ 293.5454\\ 0.0\\ 0.0\\ 0.0\\ 0.0\\ 0.0\\ 0.0\\ 0.0\\ 0.$	$\begin{array}{c} 0.0\\ 0.0\\ 0.0\\ 0.0\\ 0.0\\ 0.0\\ 0.0\\ 0.0$	$\begin{array}{c} 0.0\\ 0.0\\ 0.0\\ 0.0\\ 0.0\\ 0.0\\ 0.0\\ 0.0$	$\begin{array}{c} 0.0\\ 0.0\\ 0.0\\ 0.0\\ \end{array}$ $\begin{array}{c} 8767.3162\\ 0.0\\ 0.0\\ 0.0\\ 0.0\\ 0.0\\ 0.0\\ 0.0\\ 0.$	
PC551C PC579C PC594C COMPONENTS: KG/HR WATER O2 N2 CO CO2 H2S H2 METHANE ETHYLENE ETHANE PROPY-01 PROPA-01 ISOBU-02 N-BUT-01 1-PEN-01	$\begin{array}{c} 0.0\\ 0.0\\ 0.0\\ 0.0\\ 0.0\\ 0.0\\ 0.0\\ 0.0$	$\begin{array}{c} 0.0\\ 0.0\\ 0.0\\ 0.0\\ 1208.5015\\ 124.6463\\ 293.5454\\ 0.0\\ 0.0\\ 0.0\\ 0.0\\ 0.0\\ 0.0\\ 0.0\\ 0.$	0.0 0.0 0.0 0.0 0.0 0.0 0.0 0.0 0.0 0.0 0.0 0.0 0.0 0.0 0.0 0.0 0.0 0.0 0.0 0.0 0.0 0.0 0.0 0.0 0.0 0.0 0.0 0.0 0.0 0.0 0.0 0.0 0.0 0.0 0.0 0.0 0.0 0.0 0.0 0.0 0.0 0.0 0.0 0.0 0.0 0.0 0.0 0.0 0.0 0.0 0.0 0.0 0.0 0.0 0.0 0.0 0.0 0.0 0.0 0.0 0.0 0.0 0.0 0.0 0.0 0.0 0.0 0.0 0.0 0.0 0.0 0.0 0.0 0.0 0.0 0.0 0.0 0.0 0.0 0.0 0.0 0.0 0.0 0.0 0.0 0.0 0.0 0.0 0.0 0.0 0.0 0.0 0.0 0.0 0.0 0.0 0.0 0.0 0.0 0.0 0.0 0.0 0.0 0.0 0.0 0.0 0.0 0.0 0.0 0.0 0.0 0.0 0.0 0.0 0.0 0.0 0.0 0.0 0.0 0.0 0.0 0.0 0.0 0.0 0.0 0.0 0.0 0.0 0.0 0.0 0.0 0.0 0.0 0.0 0.0 0.0 0.0 0.0 0.0 0.0 0.0 0.0 0.0 0.0 0.0 0.0 0.0 0.0 0.0 0.0 0.0 0.0 0.0 0.0 0.0 0.0 0.0 0.0 0.0 0.0 0.0 0.0 0.0 0.0 0.0 0.0 0.0 0.0 0.0 0.0 0.0 0.0 0.0 0.0 0.0 0.0 0.0 0.0 0.0 0.0 0.0 0.0 0.0 0.0 0.0 0.0 0.0 0.0 0.0 0.0 0.0 0.0	$\begin{array}{c} 0.0\\ 0.0\\ 0.0\\ 0.0\\ 0.0\\ 0.0\\ 0.0\\ 0.0$	$\begin{array}{c} 0.0\\ 0.0\\ 0.0\\ 0.0\\ \end{array}$ $\begin{array}{c} 8767.3162\\ 0.0\\ 0.0\\ 0.0\\ 0.0\\ 0.0\\ 0.0\\ 0.0\\ 0.$	
PC551C PC579C PC594C COMPONENTS: KG/HR WATER O2 N2 CO CO2 H2S H2 METHANE ETHYLENE ETHANE PROPY-01 PROPA-01 ISOBU-02 N-BUT-01 1-PEN-01 2-MET-01	$\begin{array}{c} 0.0\\ 0.0\\ 0.0\\ 0.0\\ 0.0\\ 0.0\\ 0.0\\ 0.0$	$\begin{array}{c} 0.0\\ 0.0\\ 0.0\\ 0.0\\ 1208.5015\\ 124.6463\\ 293.5454\\ 0.0\\ 0.0\\ 0.0\\ 0.0\\ 0.0\\ 0.0\\ 0.0\\ 0.$	0.0 0.0 0.0 0.0 0.0 0.0 0.0 0.0 0.0 0.0 0.0 0.0 0.0 0.0 0.0 0.0 0.0 0.0 0.0 0.0 0.0 0.0 0.0 0.0 0.0 0.0 0.0 0.0 0.0 0.0 0.0 0.0 0.0 0.0 0.0 0.0 0.0 0.0 0.0 0.0 0.0 0.0 0.0 0.0 0.0 0.0 0.0 0.0 0.0 0.0 0.0 0.0 0.0 0.0 0.0 0.0 0.0 0.0 0.0 0.0 0.0 0.0 0.0 0.0 0.0 0.0 0.0 0.0 0.0 0.0 0.0 0.0 0.0 0.0 0.0 0.0 0.0 0.0 0.0 0.0 0.0 0.0 0.0 0.0 0.0 0.0 0.0 0.0 0.0 0.0 0.0 0.0 0.0 0.0 0.0 0.0 0.0 0.0 0.0 0.0 0.0 0.0 0.0 0.0 0.0 0.0 0.0 0.0 0.0 0.0 0.0 0.0 0.0 0.0 0.0 0.0 0.0 0.0 0.0 0.0 0.0 0.0 0.0 0.0 0.0 0.0 0.0 0.0 0.0 0.0 0.0 0.0 0.0 0.0 0.0 0.0 0.0 0.0 0.0 0.0 0.0 0.0 0.0 0.0 0.0 0.0 0.0 0.0 0.0 0.0 0.0 0.0 0.0 0.0 0.0 0.0 0.0 0.0 0.0 0.0 0.0 0.0 0.0 0.0 0.0 0.0 0.0 0.0 0.0 0.0 0.0 0.0 0.0 0.0 0.0 0.0 0.0 0.0 0.0 0.0 0.0 0.0 0.0 0.0 0.0 0.0 0.0 0.0 0.0 0.0 0.0 0.0 0.0 0.0 0.0 0.0 0.0 0.0 0.0 0.0 0.0 0.0 0.0 0.0 0.0 0.0 0.0 0.0 0.0 0.0 0.0 0.0 0.0 0.0 0.0 0.0 0.0 0.0 0.0 0.0 0.0 0.0 0.0 0.0 0.0 0.0 0.0 0.0 0.0 0.0 0.0 0.0 0.0 0.0 0.0 0.0 0.0 0.0 0.0 0.0 0.0 0.0 0.0 0.0 0.0 0.0 0.0 0.0 0.0 0.0 0.0 0.0 0.0 0.0 0.0 0.0 0.0 0.0 0.0 0.0 0.0 0.0 0.0 0.0 0.0 0.0 0.0 0.0 0.0 0.0 0.0 0.0 0.0 0.0 0.0 0.0 0.0 0.0 0.0 0.0 0.0 0.0 0.0 0.0 0.0 0.0 0.0 0.0 0.0 0.0 0.0 0.0 0.0 0.0 0.0 0.0 0.0 0.0 0.0 0.0 0.0 0.0 0.0 0.0 0.0 0.0 0.0 0.0 0.0 0.0 0.0 0.0 0.0 0.0 0.0 0.0 0.0 0.0 0.0 0.0 0.0 0.0 0.0 0.0 0.0 0.0 0.0 0.0 0.0 0.0 0.0 0.0 0.0 0.0 0.0 0.0 0.0 0.0 0.0 0.0 0.0	$\begin{array}{c} 0.0\\ 0.0\\ 0.0\\ 0.0\\ 0.0\\ 0.0\\ 0.0\\ 0.0$	$\begin{array}{c} 0.0\\ 0.0\\ 0.0\\ 0.0\\ \end{array}$ $\begin{array}{c} 8767.3162\\ 0.0\\ 0.0\\ 0.0\\ 0.0\\ 0.0\\ 0.0\\ 0.0\\ 0.$	
PC551C PC579C PC594C COMPONENTS: KG/HR WATER O2 N2 CO CO2 H2S H2 METHANE ETHYLENE ETHANE PROPY-01 PROPA-01 ISOBU-02 N-BUT-01 1-PEN-01 2-MET-01 N-PEN-01	$\begin{array}{c} 0.0\\ 0.0\\ 0.0\\ 0.0\\ 0.0\\ 0.0\\ 0.0\\ 0.0$	$\begin{array}{c} 0.0\\ 0.0\\ 0.0\\ 0.0\\ 1208.5015\\ 124.6463\\ 293.5454\\ 0.0\\ 0.0\\ 0.0\\ 0.0\\ 0.0\\ 0.0\\ 0.0\\ 0.$	0.0 0.0 0.0 0.0 0.0 0.0 0.0 0.0 0.0 0.0 0.0 0.0 0.0 0.0 0.0 0.0 0.0 0.0 0.0 0.0 0.0 0.0 0.0 0.0 0.0 0.0 0.0 0.0 0.0 0.0 0.0 0.0 0.0 0.0 0.0 0.0 0.0 0.0 0.0 0.0 0.0 0.0 0.0 0.0 0.0 0.0 0.0 0.0 0.0 0.0 0.0 0.0 0.0 0.0 0.0 0.0 0.0 0.0 0.0 0.0 0.0 0.0 0.0 0.0 0.0 0.0 0.0 0.0 0.0 0.0 0.0 0.0 0.0 0.0 0.0 0.0 0.0 0.0 0.0 0.0 0.0 0.0 0.0 0.0 0.0 0.0 0.0 0.0 0.0 0.0 0.0 0.0 0.0 0.0 0.0 0.0 0.0 0.0 0.0 0.0 0.0 0.0 0.0 0.0 0.0 0.0 0.0 0.0 0.0 0.0 0.0 0.0 0.0 0.0 0.0 0.0 0.0 0.0 0.0 0.0 0.0 0.0 0.0 0.0 0.0 0.0 0.0 0.0 0.0 0.0 0.0 0.0 0.0 0.0 0.0 0.0 0.0 0.0 0.0 0.0 0.0 0.0 0.0 0.0 0.0 0.0 0.0 0.0 0.0 0.0 0.0 0.0 0.0 0.0 0.0 0.0 0.0 0.0 0.0 0.0 0.0 0.0 0.0 0.0 0.0 0.0 0.0 0.0 0.0 0.0 0.0 0.0 0.0 0.0 0.0 0.0 0.0 0.0 0.0 0.0 0.0 0.0 0.0 0.0 0.0 0.0 0.0 0.0 0.0 0.0 0.0 0.0 0.0 0.0 0.0 0.0 0.0 0.0 0.0 0.0 0.0 0.0 0.0 0.0 0.0 0.0 0.0 0.0 0.0 0.0 0.0 0.0 0.0 0.0 0.0 0.0 0.0 0.0 0.0 0.0 0.0 0.0 0.0 0.0 0.0 0.0 0.0 0.0 0.0 0.0 0.0 0.0 0.0 0.0 0.0 0.0 0.0 0.0 0.0 0.0 0.0 0.0 0.0 0.0 0.0 0.0 0.0 0.0 0.0 0.0 0.0 0.0 0.0 0.0 0.0 0.0 0.0 0.0 0.0 0.0 0.0 0.0 0.0 0.0 0.0 0.0 0.0 0.0 0.0 0.0 0.0 0.0 0.0 0.0 0.0 0.0 0.0 0.0 0.0 0.0 0.0 0.0 0.0 0.0 0.0 0.0 0.0 0.0 0.0 0.0 0.0 0.0	$\begin{array}{c} 0.0\\ 0.0\\ 0.0\\ 0.0\\ 0.0\\ 0.0\\ 0.0\\ 0.0$	$\begin{array}{c} 0.0\\ 0.0\\ 0.0\\ 0.0\\ \end{array}$ $\begin{array}{c} 8767.3162\\ 0.0\\ 0.0\\ 0.0\\ 0.0\\ 0.0\\ 0.0\\ 0.0\\ 0.$	
PC551C PC579C PC594C COMPONENTS: KG/HR WATER O2 N2 CO CO2 H2S H2 METHANE ETHYLENE ETHANE PROPY-01 PROPA-01 ISOBU-02 N-BUT-01 I-PEN-01 2-MET-01 N-PEN-01 PC36C	0.0 0.0 0.0 0.0 0.0 0.0 0.0 0.0 0.0 0.0	0.0 0.0 0.0 0.0 1208.5015 124.6463 293.5454 0.0 0.0 0.0 0.0 0.0 0.0 0.0 0.0 0.0 0.0 0.0 0.0 0.0 0.0 0.0 0.0 0.0 0.0 0.0 0.0 0.0 0.0 0.0 0.0 0.0 0.0 0.0 0.0 0.0 0.0 0.0 0.0 0.0 0.0 0.0 0.0 0.0 0.0 0.0 0.0 0.0 0.0 0.0 0.0 0.0 0.0 0.0 0.0 0.0 0.0 0.0 0.0 0.0 0.0 0.0 0.0 0.0 0.0 0.0 0.0 0.0 0.0 0.0 0.0 0.0 0.0 0.0 0.0 0.0 0.0 0.0 0.0 0.0 0.0 0.0 0.0 0.0 0.0 0.0 0.0 0.0 0.0 0.0 0.0 0.0 0.0 0.0 0.0 0.0 0.0 0.0 0.0 0.0 0.0 0.0 0.0 0.0 0.0 0.0 0.0 0.0 0.0 0.0 0.0 0.0 0.0 0.0 0.0 0.0 0.0 0.0 0.0 0.0 0.0 0.0 0.0 0.0 0.0 0.0 0.0 0.0 0.0 0.0 0.0 0.0 0.0 0.0 0.0 0.0 0.0 0.0 0.0 0.0 0.0 0.0 0.0 0.0 0.0 0.0 0.0 0.0 0.0 0.0 0.0 0.0 0.0 0.0 0.0 0.0 0.0 0.0 0.0 0.0 0.0 0.0 0.0 0.0 0.0 0.0 0.0 0.0 0.0 0.0 0.0 0.0 0.0 0.0 0.0 0.0 0.0 0.0 0.0 0.0 0.0 0.0 0.0 0.0 0.0 0.0 0.0 0.0 0.0 0.0 0.0 0.0 0.0 0.0 0.0 0.0 0.0 0.0 0.0 0.0 0.0 0.0 0.0 0.0 0.0 0.0 0.0 0.0 0.0 0.0 0.0 0.0 0.0 0.0 0.0 0.0 0.0 0.0 0.0 0.0 0.0 0.0 0.0 0.0 0.0 0.0 0.0 0.0 0.0 0.0 0.0 0.0 0.0 0.0 0.0 0.0 0.0 0.0 0.0 0.0 0.0 0.0 0.0 0.0 0.0 0.0 0.0 0.0 0.0 0.0 0.0 0.0 0.0 0.0 0.0 0.0 0.0 0.0 0.0 0.0 0.0 0.0 0.0 0.0 0.0 0.0 0.0 0.0 0.0 0.0 0.0 0.0 0.0 0.0 0.0 0.0 0.0 0.0 0.0 0.0 0.0 0.0 0.0 0.0 0.0 0.0 0.0 0.0 0.0 0.0	0.0 0.0 0.0 0.0 0.0 0.0 0.0 0.0 0.0 0.0 0.0 0.0 0.0 0.0 0.0 0.0 0.0 0.0 0.0 0.0 0.0 0.0 0.0 0.0 0.0 0.0 0.0 0.0 0.0 0.0 0.0 0.0 0.0 0.0 0.0 0.0 0.0 0.0 0.0 0.0 0.0 0.0 0.0 0.0 0.0 0.0 0.0 0.0 0.0 0.0 0.0 0.0 0.0 0.0 0.0 0.0 0.0 0.0 0.0 0.0 0.0 0.0 0.0 0.0 0.0 0.0 0.0 0.0 0.0 0.0 0.0 0.0 0.0 0.0 0.0 0.0 0.0 0.0 0.0 0.0 0.0 0.0 0.0 0.0 0.0 0.0 0.0 0.0 0.0 0.0 0.0 0.0 0.0 0.0 0.0 0.0 0.0 0.0 0.0 0.0 0.0 0.0 0.0 0.0 0.0 0.0 0.0 0.0 0.0 0.0 0.0 0.0 0.0 0.0 0.0 0.0 0.0 0.0 0.0 0.0 0.0 0.0 0.0 0.0 0.0 0.0 0.0 0.0 0.0 0.0 0.0 0.0 0.0 0.0 0.0 0.0 0.0 0.0 0.0 0.0 0.0 0.0 0.0 0.0 0.0 0.0 0.0 0.0 0.0 0.0 0.0 0.0 0.0 0.0 0.0 0.0 0.0 0.0 0.0 0.0 0.0 0.0 0.0 0.0 0.0 0.0 0.0 0.0 0.0 0.0 0.0 0.0 0.0 0.0 0.0 0.0 0.0 0.0 0.0 0.0 0.0 0.0 0.0 0.0 0.0 0.0 0.0 0.0 0.0 0.0 0.0 0.0 0.0 0.0 0.0 0.0 0.0 0.0 0.0 0.0 0.0 0.0 0.0 0.0 0.0 0.0 0.0 0.0 0.0 0.0 0.0 0.0 0.0 0.0 0.0 0.0 0.0 0.0 0.0 0.0 0.0 0.0 0.0 0.0 0.0 0.0 0.0 0.0 0.0 0.0 0.0 0.0 0.0 0.0 0.0 0.0 0.0 0.0 0.0 0.0 0.0 0.0 0.0 0.0 0.0 0.0 0.0 0.0 0.0 0.0 0.0 0.0 0.0 0.0 0.0 0.0 0.0 0.0 0.0 0.0 0.0 0.0 0.0 0.0 0.0 0.0 0.0 0.0 0.0 0.0 0.0 0.0 0.0 0.0 0.0 0.0 0.0 0.0 0.0 0.0 0.0 0.0 0.0 0.0 0.0 0.0 0.0 0.0 0.0 0.0 0.0 0.0 0.0 0.0 0.0 0.0 0.0 0.0 0.0 0.0 0.0 0.0 0.0 0.0 0.0 0.0 0.0 0.0 0.0 0.0 0.0 0.0 0.0 0.0 0.0 0.0 0.0 0.0 0.0 0.0 0.0 0.0 0.0 0.0 0.0 0.0 0.0 0.0 0.0 0.0 0.0 0.0 0.0 0.0 0.0 0.0 0.0 0.0 0.0 0.0 0.0	$\begin{array}{c} 0.0\\ 0.0\\ 0.0\\ 0.0\\ 0.0\\ 0.0\\ 0.0\\ 0.0$	$\begin{array}{c} 0.0\\ 0.0\\ 0.0\\ 0.0\\ \end{array}$ $\begin{array}{c} 8767.3162\\ 0.0\\ 0.0\\ 0.0\\ 0.0\\ 0.0\\ 0.0\\ 0.0\\ 0.$	
PC551C PC579C PC594C COMPONENTS: KG/HR WATER O2 N2 CO CO2 H2S H2 METHANE ETHYLENE ETHANE PROPY-01 PROPA-01 ISOBU-02 N-BUT-01 I-PEN-01 2-MET-01 N-PEN-01 PC36C PC58C	0.0 0.0 0.0 0.0 0.0 0.0 0.0 0.0 0.0 0.0	0.0 0.0 0.0 0.0 1208.5015 124.6463 293.5454 0.0 0.0 0.0 0.0 0.0 0.0 0.0 0.0 0.0 0.0 0.0 0.0 0.0 0.0 0.0 0.0 0.0 0.0 0.0 0.0 0.0 0.0 0.0 0.0 0.0 0.0 0.0 0.0 0.0 0.0 0.0 0.0 0.0 0.0 0.0 0.0 0.0 0.0 0.0 0.0 0.0 0.0 0.0 0.0 0.0 0.0 0.0 0.0 0.0 0.0 0.0 0.0 0.0 0.0 0.0 0.0 0.0 0.0 0.0 0.0 0.0 0.0 0.0 0.0 0.0 0.0 0.0 0.0 0.0 0.0 0.0 0.0 0.0 0.0 0.0 0.0 0.0 0.0 0.0 0.0 0.0 0.0 0.0 0.0 0.0 0.0 0.0 0.0 0.0 0.0 0.0 0.0 0.0 0.0 0.0 0.0 0.0 0.0 0.0 0.0 0.0 0.0 0.0 0.0 0.0 0.0 0.0 0.0 0.0 0.0 0.0 0.0 0.0 0.0 0.0 0.0 0.0 0.0 0.0 0.0 0.0 0.0 0.0 0.0 0.0 0.0 0.0 0.0 0.0 0.0 0.0 0.0 0.0 0.0 0.0 0.0 0.0 0.0 0.0 0.0 0.0 0.0 0.0 0.0 0.0 0.0 0.0 0.0 0.0 0.0 0.0 0.0 0.0 0.0 0.0 0.0 0.0 0.0 0.0 0.0 0.0 0.0 0.0 0.0 0.0 0.0 0.0 0.0 0.0 0.0 0.0 0.0 0.0 0.0 0.0 0.0 0.0 0.0 0.0 0.0 0.0 0.0 0.0 0.0 0.0 0.0 0.0 0.0 0.0 0.0 0.0 0.0 0.0 0.0 0.0 0.0 0.0 0.0 0.0 0.0 0.0 0.0 0.0 0.0 0.0 0.0 0.0 0.0 0.0 0.0 0.0 0.0 0.0 0.0 0.0 0.0 0.0 0.0 0.0 0.0 0.0 0.0 0.0 0.0 0.0 0.0 0.0 0.0 0.0 0.0 0.0 0.0 0.0 0.0 0.0 0.0 0.0 0.0 0.0 0.0 0.0 0.0 0.0 0.0 0.0 0.0 0.0 0.0 0.0 0.0 0.0 0.0 0.0 0.0 0.0 0.0 0.0 0.0 0.0 0.0 0.0 0.0 0.0 0.0 0.0 0.0 0.0 0.0 0.0 0.0 0.0 0.0 0.0 0.0 0.0 0.0 0.0 0.0 0.0 0.0 0.0 0.0 0.0	0.0 0.0 0.0 0.0 0.0 0.0 0.0 0.0 0.0 0.0 0.0 0.0 0.0 0.0 0.0 0.0 0.0 0.0 0.0 0.0 0.0 0.0 0.0 0.0 0.0 0.0 0.0 0.0 0.0 0.0 0.0 0.0 0.0 0.0 0.0 0.0 0.0 0.0 0.0 0.0 0.0 0.0 0.0 0.0 0.0 0.0 0.0 0.0 0.0 0.0 0.0 0.0 0.0 0.0 0.0 0.0 0.0 0.0 0.0 0.0 0.0 0.0 0.0 0.0 0.0 0.0 0.0 0.0 0.0 0.0 0.0 0.0 0.0 0.0 0.0 0.0 0.0 0.0 0.0 0.0 0.0 0.0 0.0 0.0 0.0 0.0 0.0 0.0 0.0 0.0 0.0 0.0 0.0 0.0 0.0 0.0 0.0 0.0 0.0 0.0 0.0 0.0 0.0 0.0 0.0 0.0 0.0 0.0 0.0 0.0 0.0 0.0 0.0 0.0 0.0 0.0 0.0 0.0 0.0 0.0 0.0 0.0 0.0 0.0 0.0 0.0 0.0 0.0 0.0 0.0 0.0 0.0 0.0 0.0 0.0 0.0 0.0 0.0 0.0 0.0 0.0 0.0 0.0 0.0 0.0 0.0 0.0 0.0 0.0 0.0 0.0 0.0 0.0 0.0 0.0 0.0 0.0 0.0 0.0 0.0 0.0 0.0 0.0 0.0 0.0 0.0 0.0 0.0 0.0 0.0 0.0 0.0 0.0 0.0 0.0 0.0 0.0 0.0 0.0 0.0 0.0 0.0 0.0 0.0 0.0 0.0 0.0 0.0 0.0 0.0 0.0 0.0 0.0 0.0 0.0 0.0 0.0 0.0 0.0 0.0 0.0 0.0 0.0 0.0 0.0 0.0 0.0 0.0 0.0 0.0 0.0 0.0 0.0 0.0 0.0 0.0 0.0 0.0 0.0 0.0 0.0 0.0 0.0 0.0 0.0 0.0 0.0 0.0 0.0 0.0 0.0 0.0 0.0 0.0 0.0 0.0 0.0 0.0 0.0 0.0 0.0 0.0 0.0 0.0 0.0 0.0 0.0 0.0 0.0 0.0 0.0 0.0 0.0 0.0 0.0 0.0 0.0 0.0 0.0 0.0 0.0 0.0 0.0 0.0 0.0 0.0 0.0 0.0 0.0 0.0 0.0 0.0 0.0 0.0 0.0 0.0 0.0 0.0 0.0 0.0 0.0 0.0 0.0 0.0 0.0 0.0 0.0 0.0 0.0 0.0 0.0 0.0	$\begin{array}{c} 0.0\\ 0.0\\ 0.0\\ 0.0\\ 0.0\\ 0.0\\ 0.0\\ 0.0$	$\begin{array}{c} 0.0\\ 0.0\\ 0.0\\ 0.0\\ \end{array}$ $\begin{array}{c} 8767.3162\\ 0.0\\ 0.0\\ 0.0\\ 0.0\\ 0.0\\ 0.0\\ 0.0\\ 0.$	
PC551C PC579C PC594C COMPONENTS: KG/HR WATER O2 N2 CO CO2 H2S H2 METHANE ETHYLENE ETHANE PROPY-01 PROPA-01 ISOBU-02 N-BUT-01 I-PEN-01 2-MET-01 N-PEN-01 PC36C	0.0 0.0 0.0 0.0 0.0 0.0 0.0 0.0 0.0 0.0	0.0 0.0 0.0 0.0 1208.5015 124.6463 293.5454 0.0 0.0 0.0 0.0 0.0 0.0 0.0 0.0 0.0 0.0 0.0 0.0 0.0 0.0 0.0 0.0 0.0 0.0 0.0 0.0 0.0 0.0 0.0 0.0 0.0 0.0 0.0 0.0 0.0 0.0 0.0 0.0 0.0 0.0 0.0 0.0 0.0 0.0 0.0 0.0 0.0 0.0 0.0 0.0 0.0 0.0 0.0 0.0 0.0 0.0 0.0 0.0 0.0 0.0 0.0 0.0 0.0 0.0 0.0 0.0 0.0 0.0 0.0 0.0 0.0 0.0 0.0 0.0 0.0 0.0 0.0 0.0 0.0 0.0 0.0 0.0 0.0 0.0 0.0 0.0 0.0 0.0 0.0 0.0 0.0 0.0 0.0 0.0 0.0 0.0 0.0 0.0 0.0 0.0 0.0 0.0 0.0 0.0 0.0 0.0 0.0 0.0 0.0 0.0 0.0 0.0 0.0 0.0 0.0 0.0 0.0 0.0 0.0 0.0 0.0 0.0 0.0 0.0 0.0 0.0 0.0 0.0 0.0 0.0 0.0 0.0 0.0 0.0 0.0 0.0 0.0 0.0 0.0 0.0 0.0 0.0 0.0 0.0 0.0 0.0 0.0 0.0 0.0 0.0 0.0 0.0 0.0 0.0 0.0 0.0 0.0 0.0 0.0 0.0 0.0 0.0 0.0 0.0 0.0 0.0 0.0 0.0 0.0 0.0 0.0 0.0 0.0 0.0 0.0 0.0 0.0 0.0 0.0 0.0 0.0 0.0 0.0 0.0 0.0 0.0 0.0 0.0 0.0 0.0 0.0 0.0 0.0 0.0 0.0 0.0 0.0 0.0 0.0 0.0 0.0 0.0 0.0 0.0 0.0 0.0 0.0 0.0 0.0 0.0 0.0 0.0 0.0 0.0 0.0 0.0 0.0 0.0 0.0 0.0 0.0 0.0 0.0 0.0 0.0 0.0 0.0 0.0 0.0 0.0 0.0 0.0 0.0 0.0 0.0 0.0 0.0 0.0 0.0 0.0 0.0 0.0 0.0 0.0 0.0 0.0 0.0 0.0 0.0 0.0 0.0 0.0 0.0 0.0 0.0 0.0 0.0 0.0 0.0 0.0 0.0 0.0 0.0 0.0 0.0 0.0 0.0 0.0 0.0 0.0 0.0 0.0 0.0 0.0 0.0 0.0 0.0 0.0 0.0 0.0 0.0 0.0 0.0 0.0 0.0 0.0 0.0 0.0 0.0	0.0 0.0 0.0 0.0 0.0 0.0 0.0 0.0 0.0 0.0 0.0 0.0 0.0 0.0 0.0 0.0 0.0 0.0 0.0 0.0 0.0 0.0 0.0 0.0 0.0 0.0 0.0 0.0 0.0 0.0 0.0 0.0 0.0 0.0 0.0 0.0 0.0 0.0 0.0 0.0 0.0 0.0 0.0 0.0 0.0 0.0 0.0 0.0 0.0 0.0 0.0 0.0 0.0 0.0 0.0 0.0 0.0 0.0 0.0 0.0 0.0 0.0 0.0 0.0 0.0 0.0 0.0 0.0 0.0 0.0 0.0 0.0 0.0 0.0 0.0 0.0 0.0 0.0 0.0 0.0 0.0 0.0 0.0 0.0 0.0 0.0 0.0 0.0 0.0 0.0 0.0 0.0 0.0 0.0 0.0 0.0 0.0 0.0 0.0 0.0 0.0 0.0 0.0 0.0 0.0 0.0 0.0 0.0 0.0 0.0 0.0 0.0 0.0 0.0 0.0 0.0 0.0 0.0 0.0 0.0 0.0 0.0 0.0 0.0 0.0 0.0 0.0 0.0 0.0 0.0 0.0 0.0 0.0 0.0 0.0 0.0 0.0 0.0 0.0 0.0 0.0 0.0 0.0 0.0 0.0 0.0 0.0 0.0 0.0 0.0 0.0 0.0 0.0 0.0 0.0 0.0 0.0 0.0 0.0 0.0 0.0 0.0 0.0 0.0 0.0 0.0 0.0 0.0 0.0 0.0 0.0 0.0 0.0 0.0 0.0 0.0 0.0 0.0 0.0 0.0 0.0 0.0 0.0 0.0 0.0 0.0 0.0 0.0 0.0 0.0 0.0 0.0 0.0 0.0 0.0 0.0 0.0 0.0 0.0 0.0 0.0 0.0 0.0 0.0 0.0 0.0 0.0 0.0 0.0 0.0 0.0 0.0 0.0 0.0 0.0 0.0 0.0 0.0 0.0 0.0 0.0 0.0 0.0 0.0 0.0 0.0 0.0 0.0 0.0 0.0 0.0 0.0 0.0 0.0 0.0 0.0 0.0 0.0 0.0 0.0 0.0 0.0 0.0 0.0 0.0 0.0 0.0 0.0 0.0 0.0 0.0 0.0 0.0 0.0 0.0 0.0 0.0 0.0 0.0 0.0 0.0 0.0 0.0 0.0 0.0 0.0 0.0 0.0 0.0 0.0 0.0 0.0 0.0 0.0 0.0 0.0 0.0 0.0 0.0 0.0 0.0 0.0 0.0 0.0 0.0 0.0 0.0 0.0 0.0 0.0 0.0 0.0 0.0 0.0 0.0 0.0 0.0 0.0 0.0 0.0 0.0 0.0 0.0 0.0 0.0 0.0 0.0 0.0 0.0 0.0 0.0 0.0 0.0 0.0 0.0 0.0 0.0 0.0 0.0 0.0 0.0 0.0 0.0 0.0 0.0 0.0 0.0 0.0 0.0 0.0 0.0 0.0 0.0 0.0 0.0 0.0 0.0 0.0 0.0 0.0 0.0	$\begin{array}{c} 0.0\\ 0.0\\ 0.0\\ 0.0\\ 0.0\\ 0.0\\ 0.0\\ 0.0$	$\begin{array}{c} 0.0\\ 0.0\\ 0.0\\ 0.0\\ \end{array}$ $\begin{array}{c} 8767.3162\\ 0.0\\ 0.0\\ 0.0\\ 0.0\\ 0.0\\ 0.0\\ 0.0\\ 0.$	

PC100C	471.5290	0.0	0.0	0.0	0.0
PC115C	639.0291	0.0	0.0	0.0	0.0
PC128C	935.2048	0.0	0.0	0.0	0.0
PC142C	1795.4296	0.0	512.8828	0.0	0.0
PC156C	2529.1610	0.0	950.5071	0.0	0.0
PC170C	1547.8017	0.0	1270.9912	0.0	0.0
PC184C	2521.7227	0.0	2413.1764	0.0	0.0
PC197C	2441.4813	0.0	2605.8146	0.0	0.0
PC211C	1777.5776	0.0	2744.0335	0.0	0.0
PC225C	1626.1705	0.0	2896.0146	0.0	0.0
	745.3935	0.0	3213.0217	0.0	0.0
PC239C	633.4590	0.0	3495.9533	0.0	0.0
PC253C	653.3548	0.0	3382.9625	0.0	0.0
PC267C		0.0	3220.1096	0.0	0.0
PC280C	385.3341		3113.8307	0.0	.0.0
PC295C	0.0	0.0		0.0	0.0
PC309C	0.0	0.0	3025.3555		0.0
PC323C	0.0	0.0	3197.5086	0.0	0.0
PC336C	0.0	0.0	3220.9011	0.0	
PC350C	0.0	0.0	2701.2308	0.0	0.0
PC364C	0.0	0.0	2511.4618	0.0	0.0
PC379C	0.0	0.0	3375.1266	0.0	0.0
PC392C	0.0	0.0	4494.9604	0.0	0.0
PC406C	0.0	0.0	2871.4588	0.0	0.0
PC420C	0.0	0.0	2865.9989	0.0	0.0
PC444C	0.0	0.0	716.6997	0.0	0.0
PC466C	0.0	0.0	0.0	0.0	0.0
PC494C	0.0	0.0	0.0	0.0	0.0
PC521C	0.0	0.0	0.0	0.0	0.0
PC551C	0.0	0.0	0.0	0.0	0.0
PC579C	0.0	0.0	0.0	0.0	0.0
PC594C	0.0	0.0	0.0	0.0	0.0
TOTAL FLOW:					
KMOL/HR	142.7620	54.2600	277.5819	574.6954	486.6600
KG/HR	1.9600+04	1626.6932	5.8800+04	2.9100+04	8767.3162
CUM/HR	2355.4494	923.5211	4408.8441	9739.5968	8249.2091
STATE VARIABLES:					
TEMP C	489.0000	489.0000	489.0000	489.0000	489.0000
PRES KG/SQCM	3.8000	3.8000	3.8000	3.8000	3.8000
	1.0000	1.0000	1.0000		1.0000
VFRAC	0.0	0.0	0.0	0.0	0.0
LFRAC	0.0	0.0	0.0	0.0	0.0
SFRAC ENTHALPY:	0.0	0.0	0.0	0.0	
	-7.2718	-10.1995	-9.1851	2.9547	-53.8274
KCAL/MOL		-340.2160	-43.3607		-2987.8764
KCAL/KG	-52.9662	-0.5534	-2.5496	1.6981	-26.1960
MMKCAL/HR	-1.0382	-0.0004	~2.5450	1.0501	. 20.1900
ENTROPY:		7 5053	101 1402	-33.0302	-5.2986
CAL/MOL-K	-114.0310	7.5853	-181.1402	-0.6523	-0.2941
CAL/GM-K	-0.8306	0.2530	-0.8551	-0.0523	0.2941
DENSITY:					5.8995-05
MOL/CC	6.0609-05	5.8753-05	6.2960-05	5.9006-05	1.0628-03
GM/CC	8.3211-03	1.7614-03	1.3337-02	2.9878-03	
AVG MW	137.2914	29.9796	211.8293	50.6355	18.0153

MIXED SUBSTREAM PROPERTIES:

*** DRY TOTAL *** TBPCRV C

0.0 🚽	38.7629	MISSING	142.4115	MISSING	MISSING
5.0000	90.7176	MISSING	174.2761	MISSING	MISSING
10.0000	116.0820	MISSING	191.3706	MISSING	MISSING
30.0000	152.9230	MISSING	244.8337	MISSING	MISSING
50.0000	179.1098	MISSING	293.1219	MISSING	MISSING
70.0000	202.2489	MISSING	346.9700	MISSING	MISSING
90.0000	237.5484	MISSING	400.3125	MISSING	MISSING
95.0000	258.9456	MISSING	412.2859	MISSING	MISSING
100.0000	279.5374	MISSING	439.9266		MISSING
D86CRV C	219.5514	MISSING	459.9200	MISSING	MISSING
-	86.3816	MISSING	181.1351	MTOOTNO	MICOINC
0.0 % 5.0000 %	123.5786	MISSING	203.0902	MISSING MISSING	MISSING MISSING
10.0000 %	140.2580	MISSING	212.2382	MISSING	
30.0000 %	163.2438	MISSING	251.7685		MISSING
				MISSING	MISSING
50.0000 %	180.0948	MISSING	289.0084	MISSING	MISSING
70.0000 %	196.1532	MISSING	335.3654	MISSING	MISSING
90.0000 %	225.7742	MISSING	384.3162	MISSING	MISSING
95.0000 %	244.5513	MISSING	402.1452	MISSING	MISSING
100.0000 %	263.3284	MISSING	419.9742	MISSING	MISSING
D1160CRV C					
0.0 %	-24.9838	MISSING	55.7512	MISSING	MISSING
5.0000 %	5.5157	MISSING	72.6369	MISSING	MISSING
10.0000 %	18.8677	MISSING	79.2361	MISSING	MISSING
30.0000 %	43.5354	MISSING	118.1247	MISSING	MISSING
50.0000 %	60.7113	MISSING	153.4472	MISSING	MISSING
70.0000 %	79.2296	MISSING	198.5818	MISSING	/ MISSING
90.0000 %	107.7741	MISSING	244.1714	MISSING	MISSING
95.0000 %	125.2519	MISSING	254.5274	MISSING	MISSING
100.0000 %	142.1987	MISSING	278.6093	MISSING	MISSING
VLSTDMX BBL/DAY	3630.9498	438.6835	9784.3774	7891.4967	MISSING
APISTD	41.7925	340.0000	24.1580	121.9507	MISSING
SGSTD	0.8165	0.3000	0.9090	0.5583	MISSING
WAT	11.4021	18.1912	10.9923	13.8516	MISSING
HN-STM LCO-STM P-CLO	P-GASO P-HN				
STREAM ID	HN-STM	LCO-STM	P-CLO	P-GASO	P-HN
FROM :			MAINCOL	MAINCOL	MAINCOL
то	MAINCOL	MAINCOL			
SUBSTREAM: MIXED					
PHASE:	VAPOR	VAPOR	LIQUID	LIQUID	LIQUID
COMPONENTS: KMOL/HR					
WATER	43.2966	122.9512	0.1531	0.7902	4.6839
02	0.0	0.0	0.0	0.0	0.0
N2	0.0	0.0	8.3182-02	8.1477-02	9.0544-06
CO	0.0	0.0	9.0394-03	1.3477-02	1.1199-06
CO2	0.0	0.0	5.4388-03	8.3514-02	1.2720-05
H2S	0.0	0.0	4.0091-02	1.2565	2.3016-03
H2	0.0	0.0	4.4705-02	6.8187-02	3.8016-06
METHANE	0.0	0.0	8.7549-02	0.8600	1.4509-04
ETHYLENE	0.0	0.0	9.5315-02	1.0530	7.7283-04
ETHANE	0.0	0.0	0.1179	1.8150	1.6439-03
PROPY-01	0.0	0.0	0.4022	14.0046	2.7172-02
PROPA-01	0.0	0.0	0.2029	7.3781	1.4170-02
ISOBU-01	0.0	0.0	0.6430	42.0763	0.2201

ISOBU-02 N-BUT-01 1-PEN-01 2-MET-01 N-PEN-01 PC36C		0.0 0.0 0.0 0.0 0.0 0.0	0.0 0.0 0.0 0.0 0.0 0.0	0.3138 0.1015 0.0 0.0 0.0 1.1240	18.1333 7.0528 0.0 0.0 0.0 101.4949	$\begin{array}{c} 6.6567-02 \\ 4.1667-02 \\ 0.0 \\ 0.0 \\ 0.0 \\ 2.1594 \end{array}$	
PC58C PC72C PC86C		0.0 0.0 0.0	0.0 0.0 0.0	0.5038 0.5067 0.4655	43.7502 40.8652 33.7072	1.8803 2.7834 3.6893	
PC100C PC115C PC128C		0.0 0.0 0.0	0.0 0.0 0.0	0.4638 0.6762 0.6261	29.0885 35.4509 26.5382	5.2001 10.3864 12.2396	
PC142C PC156C PC170C		0.0 0.0 0.0	0.0 0.0 0.0	0.6323 0.7153 0.6807	21.0123 17.8661 12.0669	15.8368 20.4379 20.2271	
PC184C PC197C PC211C		0.0 0.0 0.0	0.0 0.0 0.0	0.8463 0.7314 0.7126	9.9258 4.9757 2.1135	23.4185 15.3146 8.1879	
PC225C · PC239C PC253C		0.0 0.0 0.0	0.0 0.0 0.0	0.7799 0.7617 0.8934	0.8563 0.3039 0.1294	3.9483 1.5999 0.7511	
PC267C PC280C PC295C		0.0 0.0 0.0	0.0 0.0 0.0	1.1207 1.1758 1.2480	6.3397-02 3.0995-02 1.5888-02	0.3935 0.2011 0.1065	
PC309C PC323C PC336C		0.0 0.0 0.0	0.0 0.0 0.0	1.4749 1.9213 2.4971	9.7624-03 7.0068-03 5.1959-03	6.6868-02 4.8679-02 3.6424-02	
PC350C PC364C PC379C		0.0 0.0 0.0	0.0 0.0 0.0	3.0765 4.5767 8.8925	3.5555-03 2.7788-03 2.6729-03	2.5070-02 1.9666-02 1.8962-02	
PC392C PC406C PC420C		0.0 0.0 0.0	0.0 0.0 0.0	17.5192 20.2624 27.2864	2.6419-03 1.3703-03 8.7473-04	1.8784-02 9.7516-03 6.2334-03	
PC444C PC466C PC494C		0.0 0.0 0.0	0.0 0.0 0.0	70.8060 51.2423 22.4624	6.1726-04 1.3731-04 2.7522-05	4.4007-03 9.7672-04 1.9619-04	
PC521C PC551C PC579C		0.0 0.0 0.0	0.0 0.0 0.0	9.3494 4.5248 3.2965	7.0873-06 4.2211-06 2.3837-06	.5.0474-05 1.7813-05 1.1026-05	
PC594C COMPONENTS:	KG/HR	0.0	0.0	0.1731		5.5533-07	
WATER O2 N2 CO		780.0000	2215.0000 0.0 0.0	2.7581 0.0 2.3302	14.2352 0.0 2.2825	84.3823 0.0 2.5365-04	
CO2 H2S H2		0.0 0.0 0.0 0.0	0.0 0.0 0.0 0.0	0.2532 0.2394 1.3664 9.0119-02	0.3775 3.6754 42.8228 0.1375	3.1368-05 5.5979-04 7.8443-02 7.6635-06	
METHANE ETHYLENE ETHANE		0.0 0.0 0.0	0.0 0.0 0.0	9.0119-02 1.4045 2.6740 3.5455	13.7969 29.5408 54.5769	2.3276-03 2.1681-02 4.9431-02	
PROPY-01 PROPA-01 ISOBU-01		0.0 0.0 0.0	0.0 0.0 0.0	16.9234 8.9491 36.0771	589.3220 325.3477 2360.7943	1.1434 0.6249 12.3468	
ISOBU-02 N-BUT-01		0.0	0.0	18.2417 5.9009	1053.9698 409.9307	3.8691 2.4219	

-

,

.

. •

•

1-PEN-01	0.0	0.0	0.0	0.0	0.0	
2-MET-01	0.0	0.0	0.0	0.0	0.0	
N-PEN-01	0.0	.0.0	0.0	0.0	0.0	
PC36C	0.0	0.0	78.8540	7120.4667	151.4925	
PC58C	0.0	0.0	40.1749	3489.1294	149.9558	
PC72C	0.0	0.0	43.6203	3518.1356	239.6222	
PC86C	0.0	0.0	43.0861	3119.6444	341.4530	
PC100C	0.0	0.0	45.9862	2884.2402	515.6067	
PC115C	0.0	0.0	73.9848	3878.6480	1136.3628	
PC128C	0.0	0.0	72.2392	3061.8351	1412.1411	
PC142C	0.0	0.0	76.6603	2547.4956	1920.0234	
PC156C	0.0	0.0	91.4635	2284.4623	2613.3114	
PC170C	0.0	0.0	92.5689	1641.0808	2750.8659	
PC184C	0.0	0.0	121.1952	1421.4319	3353.6769	
PC197C	0.0	0.0	110.1359	749.2166	2305.9748	
PC211C	0.0	0.0	113.5797	336.8652	1305.0222	
PC225C	0.0	0.0	131.4059	144.2711	665.2322	
PC239C	0.0	0.0	135.1498	53.9225	283.8572	
PC253C	0.0	0.0	167.4841	24.2550	140.8023	
PC267C	0.0	0.0	221.4971	12.5304	77.7792	
PC280C .	0.0	0.0	243.9018	6.4295	41.7236	
PC295C	0.0	0.0	271.6631	3.4584	23.1810	
PC309C	0.0	0.0	338.0952	2.2379	15.3282	
PC323C	0.0	0.0	463.4437	1.6901	11.7419	
PC336C	0.0	0.0	632.4968	1.3161	9.2262	
PC350C	0.0	0.0	817.2858	0.9445	6.6598	
PC364C	0.0	0.0	1274.8336	0.7740	5.4780	
PC379C	0.0	0.0	2600.6933	0.7817	5.5457	·
PC392C	0.0	0.0	5341.8940	0.8056	5.7275	
PC406C	0.0	0.0	6447.5037	0.4360	3.1030	
PC420C	0.0	0.0	9059.5482	0.2904	2.0696	
PC444C	0.0	0.0	2.5171+04			
1		0.0	1.9430+04	0.2194 5.2064-02	1.5644 0.3703	
PC466C	0.0	0.0	9209.2039	1.1284-02	8.0435-02	
PC494C	0.0	0.0	4121.4480	3.1243-03	2.2250-02	
PC521C	0.0 0.0	0.0	2150.5011	2.0062-03	8.4662-03	
PC551C						
PC579C	0.0	0.0	1674.6686	1.2109-03	5.6015-03	
PC594C	0.0	0.0	91.0224	8.1092-05	2.9203-04	
TOTAL FLOW:						
KMOL/HR	43.2966	122.9512	266.3256	474.9583	154.0763	
KG/HR	780.0000	2215.0000	9.1099+04	4.1208+04	1.9600+04	
CUM/HR	319.7613	908.0401	121.6916	59.9087	28.1233	
STATE VARIABLES:						
TEMP C	180.0000	180.0000	370.9857	40.0000	136.0154	
PRES KG/SQCM	5.0332	5.0332	3.8332	3.0332	3.5051	
VFRAC	1.0000	1.0000	0.0	0.0	0.0	
LFRAC	0.0	0.0	1.0000	1.0000	1.0000	
SFRAC	0.0	0.0	0.0	0.0	0.0	
ENTHALPY:						
KCAL/MOL	-56.6255	-56.6255	-59.7556	-40.4210	-46.6053	
KCAL/KG	-3143.1933	-3143.1933	-174.6935	-465.8890	-366.3667	
MMKCAL/HR	-2.4517	-6.9623	-15.9147	-19.1986	-7.1809	
ENTROPY:						
CAL/MOL-K	-10.5631	-10.5631	-357.3765	-136.2408	-173.4480	
CAL/GM-K	-0.5863	-0.5863	-1.0448	-1.5703	-1.3635	
DENSITY:						
MOL/CC	1.3540-04	1.3540-04	2.1885-03	7.9280-03	5.4786-03	

· ·

GM/CC AVG MW	2.4393-03 18.0153	2.4393-03 18.0153	0.7486 342.0595	0.6878 86.7611	0.6969 127.2095
MIXED SUBSTREAM PR	OPERTIES:				,
*** DRY TOTAL *** TBPCRV C					•
0.0	MISSING	MISSING	88.0840	-81.8141	29.9873
5.0000 %	MISSING	MISSING	347.1154	-15.5585	91.1002
10.0000 😚	MISSING	MISSING	384.5482	-7.2347	111.6792
30.0000 %	MISSING	MISSING	422.2101	48.5251	146.3084
50.0000 %	MISSING	MISSING	446.9025	79.4604	167.1507
70.0000 %	MISSING	MISSING	464.3182	116.9297	185.7933
90.0000 %	MISSING	MISSING	503.1179	160.9712	209.5707
95.0000 %	MISSING	MISSING	530.5316	180.0114	222.5958
100.0000 %	MISSING	MISSING	578.2184	208.0557	259.3426
D86CRV C					
0.0 %	MISSING	MISSING	157.4872	-30.9170	77.1918
5.0000 %	MISSING	MISSING	301.0481	4.1655	116.6584
10.0000 %	MISSING	MISSING	386.8507	20.7656	134.5699
30.0000 %	MISSING	MISSING	410.5373	62.9938	155.7199
50.0000 %	MISSING	MISSING	426.2341	83.6828	168.5536
70.0000 %	MISSING	MISSING	437.7997	112.5757	181.0546
90.0000 %	MISSING	MISSING	471.0653	151.4192	199.3378
95.0000 %	MISSING	MISSING	501.2250	172.1526	221.0611
100.0000 %	MISSING	MISSING	531.3847	192.8860	242.7844
D1160CRV C					
0.0 %	MISSING	MISSING	-16.9483	-115.9690	-34.3412
5.0000 %	MISSING	MISSING	136.2249	-86.9379	-0.1238
10.0000 %	MISSING	MISSING	238.6727	-74.8556	14.8181
30.0000 %	MISSING	MISSING	266.8290	-37.1502	37.8010
50.0000 %	MISSING	MISSING	284.7259	-17.3430	51.1994
70.0000 %	MISSING	MISSING	300.0656	11.6882	66.0446
90.0000 %	MISSING	MISSING	334.5992	46.3001	85.1210
95.0000 %	MISSING	MISSING	359.3022	61.4300	95.6392
100.0000 %	MISSING	MISSING	402.8855	83.9007	125.5775
VLSTDMX BBL/DAY.	MISSING	MISSING	1.3802+04	8743.2271	3672.4690
APISTD	MISSING	MISSING	10.2386	67.2858	44.5331
SGSTD WAT	MISSING	MISSING	0.9983	0.7118	0.8038
nG1	MISSING	MISSING	10.7967	12.0137	11.4812

.

•

-

i

#### ASPEN PLUS PLAT: WIN32 VER: 11.1 GUJARAT FCCU GAS PLANT SIMULATION STREAM SECTION

P-LCO P-WETGAS RICHSO RX-EFFLU SWWATER

STREAM ID FROM : TO :	P-LCO MAINCOL	P-WETGAS MAINCOL 	RICHSO  MAINCOL	RX-EFFLU MIXER HEATER	SWWATER MAINCOL
SUBSTREAM: MIXED PHASE: COMPONENTS: KMOL/HR	LIQUID	VAPOR	LIQUID	VAPOR	LIQUID
WATER	3.2574	143.3599	0.0	486.6600	500.9409 ·
02	0.0	0.0	0.0	0.0	0.0
N2	8.4955-05	42.9752	0.0	43.1400	0.0
CO	5.5637-06	4.4275	0.0	4.4500	0.0
CO2	1.1736-05	6.5810	0.0	6.6700	0.0
H2S	1.0521-03	21.6103	0.0	22.9102	0.0
H2	2.5074-05	57.3807	0.0	57.4936	0.0
METHANE	1.7896-04	105.8770	0.0	106.8248	0.0
ETHYLENE	8.9520-04	42.3396	0.0	43.4896	0.0
ETHANE	1.4505-03	53.5839	0.0	55.5200	0.0
PROPY-01	1.2989-02	156.0385	0.0	170.4854	0.0
PROPA-01	6.7280-03	76,8831	0.0	84.4850	0.0
ISOBU-01	7.0963-02	147.0461	0.0	190.0563	0.0
ISOBU-02	2.3937-02	82.7267	0.0	101.2643	0.0
N-BUT-01	1.2852-02	21.1955	0.0	28.4043	0.0
1-PEN-01	0.0	0.0	0.0	0.0	0.0
2-MET-01	0.0	0.0	0.0	0.0	0.0
N-PEN-01	0.0	0.0	0.0	0.0	0.0
PC36C	0.4206	124.0102	0.0	229.2091	0.0
PC58C	0.3086	36.0318	0.0	82.4746	0.0
PC72C	0.4183	27.8068	0.0	72.3803	0.0
PC86C	0.5217	19.8062	0.0	58.1901	0.0
PC100C	0.7121	15.3380	0.0	50.8024	0.0
PC115C	1.4017	17.2363	0.0	65.1515	0.0
PC128C	1.7565	12.3155	0.0	53.4760	0.0
PC142C	2.6471	9.4275	2.1584	47.3977	0.0
PC156C	4.3692	7.8472	3.7927	47.4430	0.0
PC170C	6.3555	5.2228	4.7682	39.7848	0.0
PC184C	13.8028	4.2578	8.5975	43.6537	0.0
PC197C	19.2053	2.1229	8.8295	33.5204	0.0
PC211C	25.2408	0.8983	8.7839	28.3692	0.0
PC225C	29.6622	0.3631	8.7696	26.8402	0.0
PC239C	28.7561	0.1287	9.2396	22.3108	0.0
PC253C	29.7123	5.4744-02	9.5142	22.0267	0.0
PC267C	30.2575	2.6812-02	8.7327	23.1292	0.0
PC280C	26.7118	1.3105-02	7.9200	20.2128	0.0
PC295C	23.2046	6.7162-03	7.2984	17.2833	0.0
PC309C	21.4931	4.1264-03	6.7336	16.3152	0.0
PC323C	21.3512	2.9615-03	6.7633	16.5679	0.0
PC336C	20.2681	2.1960-03	6.4877	16.3213 14.5701	0.0 0.0
PC350C	16.6513	1.5027-03	5.1879		0.0
PC364C	14.9529	1.1744-03	4.6002	14.9531 19.5321	0.0
PC379C	16.5049	1.1297-03	5.8880	17.3321	0.0

.

04/24/2007 PAGE 39

PC392C		18.2163	1.1177-03	7.5212	28.2368	0.0
PC406C		10.2681	5.7972-04	4.6041	25.9381	0.0
PC420C		7.6051	3.7005-04	4.4041	30.4949	0.0
PC444C		4.2449	2.6113-04	1.0286	74.0276	0.0
PC466C PC494C		0.8181	5.8087-05	0.0	52.0616	0.0
PC494C PC521C		0.1654	1.1708-05	0.0	22.6281	0.0
PC521C PC551C		4.2673-02	3.0149-06	0.0	9.3921	0.0
PC579C		1.5346-02	1.4420-06	0.0	4.5402	0.0
PC594C		9.6969-03	7.6088-07 2.9841-13	0.0 0.0	3.3062	0.0
200040		4.8751-04	2.9041-13	0.0	0.1736	0.0
COMPONENTS: KO	G/HR					
WATER		58.6822	2582.6684	0.0	8767.3162	9024.5900
02		0.0	0.0	0.0	0.0	0.0
N2	2	2.3799-03	1203.8862	0.0	1208.5015	0.0
CO	1	L.5584-04	124.0154	0.0	124.6463	0.0
CO2	5	5.1651-04	289.6295	0.0	293.5454	0.0
H2S	3	3.5859-02	736.5180	0.0	780.8215	0.0
H2	5	5.0546-05	115.6726	. 0.0	115.9002	0.0
METHANE	2	2.8710-03	1698.5587	0.0	1713.7653	0.0
ETHYLENE		2.5114-02	1187.7864	0.0	1220.0479	0.0
ETHANE	4	1.3616-02	1611.2496	0.0	1669.4651	0.0
PROPY-01		0.5466	6566.1999	0.0	7174.1353	0.0
PROPA-01		0.2967	3390.2759	0.0	3725.4942	0.0
ISOBU-01		3.9815	8250.3902	0.0	1.0664+04	0.0
ISOBU-02		1.3913	4808.3562	0.0	5885.8281	0.0
N-BUT-01 1-PEN-01		0.7470	1231.9520	0.0	1650.9525	0.0
2-MET-01		0.0	0.0	0.0	0.0	0.0
N-PEN-01		0.0 0.0	0.0	0.0	0.0	0.0
PC36C		29.5089	0.0 8700.0503	0.0	0.0	0.0
PC58C		24.6083	2873.5801	0.0 0.0	1.6080+04	0.0
PC72C		36.0111	2393.9189	0.0	6577.4485 6231.3081	0.0
PC86C		48.2844	1833.0880	0.0	5385.5560	0.0 0.0
PC100C		70.6070	1520.8213	0.0	5037.2614	0.0
PC115C		153.3608	1885.8021	0.0	7128.1585	0.0
PC128C		202.6585	1420.8971	0.0	6169.7710	0.0
PC142C		320.9274	1142.9755	261.6749	5746.4072	0.0
PC156C		558.6699	1003.3869	484.9526	6066.3415	0.0
PC170C		864.3376	710.2963	648.4649	5410.6845	0.0
PC184C		976.6396	609.7463	1231.2124	6251.4774	0.0
PC197C	2	891.8165	319.6493	1329.4972	5047.2959	0.0
PC211C	. 4	022.9798	143.1814	1400.0171	4521.6111	0.0
PC225C		997.6523	61.1820	1477.5585	4522.1851	0.0
PC239C		101.9464	22.8361	1639.2968	3958.4152	0.0
PC253C		570.2574	10.2631	1783.6496	4129.4123	0.0
PC267C		980.3501	5.2994	1726.0013	4571.4548	0.0
PC280C		541.0392	2.7184	1642.9130	4192.8995	0.0
PC295C		051.0602	1.4620	1588.6891	3762.1355	0.0
PC309C PC323C		926.8752	0.9459	1543.5487	3739.9337	0.0
PC323C PC336C		150.1677	0.7143	1631.3819	3996.3759	0.0
PC350C		133.8379	0.5562	1643.3169	4134.1163	0.0
PC364C		423.4371	0.3992	1378.1790	3870.5474 4165.1326	0.0
PC379C		165.0779	0.3271 0.3304	1281.3581 1722.0034	4165.1326 5712.3416	0.0 0.0
PC392C		826.9938 554.4316	0.3304 0.3408	2293.3471	8609.8524	0.0
PC406C		267.3165	0.1845	1465.0300	8253.5137	0.0
- 🗸	.ر	~ · · · J I U J	0.1010	1103.0300		0.0

.

,

•

A DESCRIPTION OF

				•	
PC420C	2525.0407	0.1229	1462.2444	1.0125+04	0.0
PC444C	1509.0417	9.2830-02	365.6631	2.6316+04	0.0
PC466C	310.1992	2.2025-02	0.0	1.9741+04	0.0
PC494C	67.8173	4.8001-03	0.0	9277.1177	0.0
PC521C	18.8113	1.3291-03	0.0	4140.2859	0.0
PC551C	7.2933	6.8532-04	0.0	2157.8056	0.0
PC579C			0.0	1679.6020	0.0
	4.9261	3.8653-04			
PC594C	0.2564	1.5693-10	0.0	91.2791	0.0
TOTAL FLOW:			1.4.1		
KMOL/HR	401.4608	1244.9549	141.6234	2734.5680	500.9409
KG/HR	8.5400+04	5.8462+04	3.0000+04	2.7179+05	9024.5900
CUM/HR	115.6871	1.0423+04	35.6874	4.4595+04	9.0938
STATE VARIABLES:					
TEMP C	236.9809	40.0000	109.0000	468.9571	40.0000
PRES KG/SQCM	3.6364	3.0332	4.0332	3.8000	3.0332
VFRAC	0.0	1 [.] .0000	0.0	1.0000	0.0
LFRAC	1.0000	0.0	1.0000	0.0	1.0000
SFRAC	0.0	0.0	0.0	0.0	0.0
ENTHALPY:	0.0	0.0	0.0	0.0	0.0
KCAL/MOL	-53.7311	-21.7103	-68.3802	-16 9215	-67.9975
KCAL/KG	-252.5870	-462.3211	-322.8081		-3774.4366
MMKCAL/HR					
ENTROPY:	-21.5712	-27.0288	-9.6844	-46.0002	-34.0632
	040 0303	F.O. 6720	075 0047		
CAL/MOL-K	-249.2787	-52.6739	-275.2847	-79.7943	-38.0852
CAL/GM-K	-1.1718	-1.1217	-1.2996	-0.8028	-2.1141
DENSITY:					
MOL/CC	3.4702-03	1.1944-04	3.9684-03		5.5086-02
CM/CC	0.7382	5.6090-03	0.8406	6.0947-03	0.9924
GM/CC				0.0511 05	0.000
AVG MW	212.7231	46.9594	211.8293	99.3919	. 18.0153
AVG MW	212.7231				
AVG MW					
AVG MW MIXED SUBSTREAM	212.7231 4 PROPERTIES:				
AVG MW MIXED SUBSTREAM *** DRY TOTAL	212.7231				
AVG MW MIXED SUBSTREAM *** DRY TOTAL TBPCRV C	212.7231 4 PROPERTIES: ***	46.9594	211.8293	99.3919	. 18.0153
AVG MW MIXED SUBSTREAM *** DRY TOTAL TBPCRV C 0.0 %	212.7231 4 PROPERTIES: *** 119.2892	46.9594 MISSING	211.8293	99.3919 MISSING	. 18.0153 MISSING
AVG MW MIXED SUBSTREAM *** DRY TOTAL TBPCRV C 0.0 % 5.0000 %	212.7231 4 PROPERTIES: *** 119.2892 187.2533	46.9594 MISSING MISSING	211.8293 142.4115 174.2761	99.3919 MISSING MISSING	. 18.0153 MISSING MISSING
AVG MW MIXED SUBSTREAM *** DRY TOTAL TBPCRV C 0.0 % 5.0000 % 10.0000 %	212.7231 4 PROPERTIES: *** 119.2892 187.2533 205.6258	46.9594 MISSING MISSING MISSING	211.8293 142.4115 174.2761 191.3706	99.3919 MISSING MISSING MISSING	_ 18.0153 MISSING MISSING MISSING
AVG MW MIXED SUBSTREAM *** DRY TOTAL TBPCRV C 0.0 % 5.0000 % 10.0000 2 30.0000 <	212.7231 4 PROPERTIES: *** 119.2892 187.2533 205.6258 252.6705	46.9594 MISSING MISSING	211.8293 142.4115 174.2761	99.3919 MISSING MISSING	. 18.0153 MISSING MISSING
AVG MW MIXED SUBSTREAM *** DRY TOTAL TBPCRV C 0.0 % 5.0000 % 10.0000 %	212.7231 4 PROPERTIES: *** 119.2892 187.2533 205.6258	46.9594 MISSING MISSING MISSING	211.8293 142.4115 174.2761 191.3706	99.3919 MISSING MISSING MISSING	_ 18.0153 MISSING MISSING MISSING
AVG MW MIXED SUBSTREAM *** DRY TOTAL TBPCRV C 0.0 % 5.0000 % 10.0000 % 30.0000 % 50.0000	212.7231 4 PROPERTIES: *** 119.2892 187.2533 205.6258 252.6705 294.1040	46.9594 MISSING MISSING MISSING MISSING	211.8293 142.4115 174.2761 191.3706 244.8337	99.3919 MISSING MISSING MISSING MISSING MISSING	. 18.0153 MISSING MISSING MISSING MISSING MISSING
AVG MW MIXED SUBSTREAM *** DRY TOTAL TBPCRV C 0.0 % 5.0000 % 10.0000 % 30.0000 % 50.0000 % 70.0000 %	212.7231 4 PROPERTIES: *** 119.2892 187.2533 205.6258 252.6705 294.1040 342.0683	46.9594 MISSING MISSING MISSING MISSING MISSING MISSING	211.8293 142.4115 174.2761 191.3706 244.8337 293.1219 346.9700	99.3919 MISSING MISSING MISSING MISSING MISSING MISSING	. 18.0153 MISSING MISSING MISSING MISSING MISSING MISSING
AVG MW MIXED SUBSTREAM *** DRY TOTAL TBPCRV C 0.0 % 5.0000 % 10.0000 % 30.0000 % 50.0000 % 70.0000 %	212.7231 4 PROPERTIES: *** 119.2892 187.2533 205.6258 252.6705 294.1040 342.0683 395.3349	46.9594 MISSING MISSING MISSING MISSING MISSING MISSING MISSING	211.8293 142.4115 174.2761 191.3706 244.8337 293.1219 346.9700 400.3125	99.3919 MISSING MISSING MISSING MISSING MISSING MISSING MISSING	. 18.0153 MISSING MISSING MISSING MISSING MISSING MISSING MISSING
AVG MW MIXED SUBSTREAM *** DRY TOTAL TBPCRV C 0.0 % 5.0000 % 10.0000 % 30.0000 % 50.0000 % 90.0000 %	212.7231 4 PROPERTIES: *** 119.2892 187.2533 205.6258 252.6705 294.1040 342.0683 395.3349 410.9257	46.9594 MISSING MISSING MISSING MISSING MISSING MISSING	211.8293 142.4115 174.2761 191.3706 244.8337 293.1219 346.9700 400.3125 412.2859	99.3919 MISSING MISSING MISSING MISSING MISSING MISSING MISSING MISSING	. 18.0153 MISSING MISSING MISSING MISSING MISSING MISSING MISSING MISSING
AVG MW MIXED SUBSTREAM *** DRY TOTAL TBPCRV C 0.0 % 5.0000 % 10.0000 2 30.0000 7 50.0000 7 90.0000 9 95.0000 %	212.7231 4 PROPERTIES: *** 119.2892 187.2533 205.6258 252.6705 294.1040 342.0683 395.3349	46.9594 MISSING MISSING MISSING MISSING MISSING MISSING MISSING MISSING	211.8293 142.4115 174.2761 191.3706 244.8337 293.1219 346.9700 400.3125	99.3919 MISSING MISSING MISSING MISSING MISSING MISSING MISSING	. 18.0153 MISSING MISSING MISSING MISSING MISSING MISSING MISSING
AVG MW MIXED SUBSTREAM *** DRY TOTAL TBPCRV C 0.0 % 5.0000 % 10.0000 % 30.0000 % 90.0000 % 95.0000 % 100.0000 % D86CRV C	212.7231 4 PROPERTIES: *** 119.2892 187.2533 205.6258 252.6705 294.1040 342.0683 395.3349 410.9257 449.2331	46.9594 MISSING MISSING MISSING MISSING MISSING MISSING MISSING MISSING	211.8293 142.4115 174.2761 191.3706 244.8337 293.1219 346.9700 400.3125 412.2859 439.9266	99.3919 MISSING MISSING MISSING MISSING MISSING MISSING MISSING MISSING	. 18.0153 MISSING MISSING MISSING MISSING MISSING MISSING MISSING MISSING MISSING
AVG MW MIXED SUBSTREAM *** DRY TOTAL TBPCRV C 0.0 % 5.0000 % 10.0000 % 30.0000 % 30.0000 % 90.0000 % 95.0000 % 100.0000 % D86CRV C 0.0	212.7231 4 PROPERTIES: *** 119.2892 187.2533 205.6258 252.6705 294.1040 342.0683 395.3349 410.9257 449.2331 166.1053	46.9594 MISSING MISSING MISSING MISSING MISSING MISSING MISSING MISSING MISSING	211.8293 142.4115 174.2761 191.3706 244.8337 293.1219 346.9700 400.3125 412.2859 439.9266 181.1351	99.3919 MISSING MISSING MISSING MISSING MISSING MISSING MISSING MISSING MISSING	. 18.0153 MISSING MISSING MISSING MISSING MISSING MISSING MISSING MISSING MISSING MISSING
AVG MW MIXED SUBSTREAM *** DRY TOTAL TBPCRV C 0.0 % 5.0000 % 10.0000 % 30.0000 % 30.0000 % 50.0000 % 90.0000 % 100.0000 % D86CRV C 0.0 5.0000	212.7231 4 PROPERTIES: *** 119.2892 187.2533 205.6258 252.6705 294.1040 342.0683 395.3349 410.9257 449.2331 166.1053 208.4104	46.9594 MISSING MISSING MISSING MISSING MISSING MISSING MISSING MISSING MISSING MISSING	211.8293 142.4115 174.2761 191.3706 244.8337 293.1219 346.9700 400.3125 412.2859 439.9266 181.1351 203.0902	99.3919 MISSING MISSING MISSING MISSING MISSING MISSING MISSING MISSING MISSING	. 18.0153 MISSING MISSING MISSING MISSING MISSING MISSING MISSING MISSING MISSING MISSING
AVG MW MIXED SUBSTREAM *** DRY TOTAL TBPCRV C 0.0 % 5.0000 % 10.0000 % 30.0000 % 50.0000 % 90.0000 % 95.0000 % 100.0000 % D86CRV C 0.0 % 5.0000 10.0000 %	212.7231 4 PROPERTIES: *** 119.2892 187.2533 205.6258 252.6705 294.1040 342.0683 395.3349 410.9257 449.2331 166.1053 208.4104 227.2028	46.9594 MISSING MISSING MISSING MISSING MISSING MISSING MISSING MISSING MISSING MISSING MISSING	211.8293 142.4115 174.2761 191.3706 244.8337 293.1219 346.9700 400.3125 412.2859 439.9266 181.1351 203.0902 212.2382	99.3919 MISSING MISSING MISSING MISSING MISSING MISSING MISSING MISSING MISSING MISSING MISSING	. 18.0153 MISSING MISSING MISSING MISSING MISSING MISSING MISSING MISSING MISSING MISSING MISSING MISSING
AVG MW MIXED SUBSTREAM *** DRY TOTAL TBPCRV C 0.0 % 5.0000 % 10.0000 % 30.0000 % 50.0000 % 90.0000 % 100.0000 % D86CRV C 0.0 % 100.0000 % D86CRV C	212.7231 4 PROPERTIES: *** 119.2892 187.2533 205.6258 252.6705 294.1040 342.0683 395.3349 410.9257 449.2331 166.1053 208.4104 227.2028 259.7252	46.9594 MISSING MISSING MISSING MISSING MISSING MISSING MISSING MISSING MISSING MISSING MISSING	211.8293 142.4115 174.2761 191.3706 244.8337 293.1219 346.9700 400.3125 412.2859 439.9266 181.1351 203.0902 212.2382 251.7685	99.3919 MISSING MISSING MISSING MISSING MISSING MISSING MISSING MISSING MISSING MISSING MISSING MISSING	. 18.0153 MISSING MISSING MISSING MISSING MISSING MISSING MISSING MISSING MISSING MISSING MISSING MISSING MISSING
AVG MW MIXED SUBSTREAN *** DRY TOTAL TBPCRV C 0.0 % 5.0000 % 10.0000 % 30.0000 % 50.0000 % 90.0000 % D86CRV C 0.0 % 100.0000 % D86CRV C	212.7231 4 PROPERTIES: *** 119.2892 187.2533 205.6258 252.6705 294.1040 342.0683 395.3349 410.9257 449.2331 166.1053 208.4104 227.2028 259.7252 289.9270	46.9594 MISSING MISSING MISSING MISSING MISSING MISSING MISSING MISSING MISSING MISSING MISSING MISSING MISSING	211.8293 142.4115 174.2761 191.3706 244.8337 293.1219 346.9700 400.3125 412.2859 439.9266 181.1351 203.0902 212.2382 251.7685 289.0084	99.3919 MISSING MISSING MISSING MISSING MISSING MISSING MISSING MISSING MISSING MISSING MISSING MISSING MISSING	. 18.0153 MISSING MISSING MISSING MISSING MISSING MISSING MISSING MISSING MISSING MISSING MISSING MISSING MISSING MISSING
AVG MW MIXED SUBSTREAM *** DRY TOTAL TBPCRV C 0.0 % 5.0000 % 10.0000 % 30.0000 % 50.0000 % 90.0000 % 100.0000 % D86CRV C 0.0 % 100.0000 % D86CRV C 0.0 % 5.0000 % 100.0000 % 0.0 %	212.7231 4 PROPERTIES: *** 119.2892 187.2533 205.6258 252.6705 294.1040 342.0683 395.3349 410.9257 449.2331 166.1053 208.4104 227.2028 259.7252 289.9270 329.7269	46.9594 MISSING MISSING MISSING MISSING MISSING MISSING MISSING MISSING MISSING MISSING MISSING MISSING MISSING MISSING	211.8293 142.4115 174.2761 191.3706 244.8337 293.1219 346.9700 400.3125 412.2859 439.9266 181.1351 203.0902 212.2382 251.7685 289.0084 335.3654	99.3919 MISSING MISSING MISSING MISSING MISSING MISSING MISSING MISSING MISSING MISSING MISSING MISSING MISSING MISSING	. 18.0153 MISSING MISSING MISSING MISSING MISSING MISSING MISSING MISSING MISSING MISSING MISSING MISSING MISSING MISSING MISSING
AVG MW MIXED SUBSTREAM *** DRY TOTAL TBPCRV C 0.0 % 5.0000 % 10.0000 % 30.0000 % 90.0000 % 90.0000 % D86CRV C 0.0 % 100.0000 % D86CRV C 0.0 % 100.0000 % 0.0 % 0	212.7231 4 PROPERTIES: *** 119.2892 187.2533 205.6258 252.6705 294.1040 342.0683 395.3349 410.9257 449.2331 166.1053 208.4104 227.2028 259.7252 289.9270 329.7269 378.5947	46.9594 MISSING MISSING MISSING MISSING MISSING MISSING MISSING MISSING MISSING MISSING MISSING MISSING MISSING MISSING	211.8293 142.4115 174.2761 191.3706 244.8337 293.1219 346.9700 400.3125 412.2859 439.9266 181.1351 203.0902 212.2382 251.7685 289.0084 335.3654 384.3162	99.3919 MISSING MISSING MISSING MISSING MISSING MISSING MISSING MISSING MISSING MISSING MISSING MISSING MISSING MISSING MISSING	18.0153 MISSING MISSING MISSING MISSING MISSING MISSING MISSING MISSING MISSING MISSING MISSING MISSING MISSING MISSING MISSING
AVG MW MIXED SUBSTREAM *** DRY TOTAL TBPCRV C 0.0 % 5.0000 % 10.0000 % 30.0000 % 90.0000 % 90.0000 % 100.0000 % D86CRV C 0.0 % 10.0000 % 0.0 % 10.0000 % 0.0 % 0	212.7231 4 PROPERTIES: *** 119.2892 187.2533 205.6258 252.6705 294.1040 342.0683 395.3349 410.9257 449.2331 166.1053 208.4104 227.2028 259.7252 289.9270 329.7269 378.5947 401.7833	46.9594 MISSING MISSING MISSING MISSING MISSING MISSING MISSING MISSING MISSING MISSING MISSING MISSING MISSING MISSING MISSING MISSING	211.8293 142.4115 174.2761 191.3706 244.8337 293.1219 346.9700 400.3125 412.2859 439.9266 181.1351 203.0902 212.2382 251.7685 289.0084 335.3654 384.3162 402.1452	99.3919 MISSING MISSING MISSING MISSING MISSING MISSING MISSING MISSING MISSING MISSING MISSING MISSING MISSING MISSING MISSING	18.0153 MISSING MISSING MISSING MISSING MISSING MISSING MISSING MISSING MISSING MISSING MISSING MISSING MISSING MISSING MISSING MISSING
AVG MW MIXED SUBSTREAM *** DRY TOTAL TBPCRV C 0.0 % 5.0000 % 10.0000 % 30.0000 % 90.0000 % 90.0000 % 100.0000 % D86CRV C 0.0 % 10.0000 % 0.0 %	212.7231 4 PROPERTIES: *** 119.2892 187.2533 205.6258 252.6705 294.1040 342.0683 395.3349 410.9257 449.2331 166.1053 208.4104 227.2028 259.7252 289.9270 329.7269 378.5947	46.9594 MISSING MISSING MISSING MISSING MISSING MISSING MISSING MISSING MISSING MISSING MISSING MISSING MISSING MISSING	211.8293 142.4115 174.2761 191.3706 244.8337 293.1219 346.9700 400.3125 412.2859 439.9266 181.1351 203.0902 212.2382 251.7685 289.0084 335.3654 384.3162	99.3919 MISSING MISSING MISSING MISSING MISSING MISSING MISSING MISSING MISSING MISSING MISSING MISSING MISSING MISSING MISSING	18.0153 MISSING MISSING MISSING MISSING MISSING MISSING MISSING MISSING MISSING MISSING MISSING MISSING MISSING MISSING MISSING
AVG MW MIXED SUBSTREAM *** DRY TOTAL TBPCRV C 0.0 % 5.0000 % 10.0000 % 30.0000 % 30.0000 % 90.0000 % 100.0000 % D86CRV C 0.0 5.0000 % 10.0000 % 0.0 5.0000 % 10.0000 % 0.0 5.0000 % 10.0000 %	212.7231 4 PROPERTIES: *** 119.2892 187.2533 205.6258 252.6705 294.1040 342.0683 395.3349 410.9257 449.2331 166.1053 208.4104 227.2028 259.7252 289.9270 329.7269 378.5947 401.7833 424.9719	46.9594 MISSING MISSING MISSING MISSING MISSING MISSING MISSING MISSING MISSING MISSING MISSING MISSING MISSING MISSING MISSING MISSING	211.8293 142.4115 174.2761 191.3706 244.8337 293.1219 346.9700 400.3125 412.2859 439.9266 181.1351 203.0902 212.2382 251.7685 289.0084 335.3654 384.3162 402.1452 419.9742	99.3919 MISSING MISSING MISSING MISSING MISSING MISSING MISSING MISSING MISSING MISSING MISSING MISSING MISSING MISSING MISSING MISSING	18.0153 MISSING MISSING MISSING MISSING MISSING MISSING MISSING MISSING MISSING MISSING MISSING MISSING MISSING MISSING MISSING MISSING
AVG MW MIXED SUBSTREAM *** DRY TOTAL TBPCRV C 0.0 % 5.0000 % 10.0000 % 30.0000 % 100.0000 % 90.0000 % 100.0000 % D86CRV C 0.0 50.0000 % 50.0000 % 10.0000 % 50.0000 % 10.0000 % 10.0000 % 0.0 % 0	212.7231 4 PROPERTIES: *** 119.2892 187.2533 205.6258 252.6705 294.1040 342.0683 395.3349 410.9257 449.2331 166.1053 208.4104 227.2028 259.7252 289.9270 329.7269 378.5947 401.7833	46.9594 MISSING MISSING MISSING MISSING MISSING MISSING MISSING MISSING MISSING MISSING MISSING MISSING MISSING MISSING MISSING MISSING	211.8293 142.4115 174.2761 191.3706 244.8337 293.1219 346.9700 400.3125 412.2859 439.9266 181.1351 203.0902 212.2382 251.7685 289.0084 335.3654 384.3162 402.1452 419.9742 55.7512	99.3919 MISSING MISSING MISSING MISSING MISSING MISSING MISSING MISSING MISSING MISSING MISSING MISSING MISSING MISSING MISSING MISSING MISSING	18.0153 MISSING MISSING MISSING MISSING MISSING MISSING MISSING MISSING MISSING MISSING MISSING MISSING MISSING MISSING MISSING MISSING MISSING
AVG MW MIXED SUBSTREAM *** DRY TOTAL TBPCRV C 0.0 % 5.0000 % 10.0000 % 30.0000 % 50.0000 % 90.0000 % 100.0000 % D86CRV C 0.0 50.0000 % 10.0000 % 50.0000 % 10.0000 % 10.0000 % 10.0000 % 10.0000 % 10.0000 % 10.0000 % 50.0000 % 10.0000 % 50.0000 % 10.0000 % 50.0000 % 10.0000 % 50.0000 % 50.0000 % 10.0000 % 50.0000 % 10.0000 % 50.0000 % 10.0000 % 50.0000 % 10.0000 % 10.0000 % 50.0000 % 10.0000 % 10.0000 % 10.0000 % 50.0000 % 10.0000 % 10.0000 % 10.0000 % 10.0000 % 10.0000 % 10.0000 % 10.0000 % 0.0000 %	212.7231 4 PROPERTIES: *** 119.2892 187.2533 205.6258 252.6705 294.1040 342.0683 395.3349 410.9257 449.2331 166.1053 208.4104 227.2028 259.7252 289.9270 329.7269 378.5947 401.7833 424.9719	46.9594 MISSING MISSING MISSING MISSING MISSING MISSING MISSING MISSING MISSING MISSING MISSING MISSING MISSING MISSING MISSING MISSING MISSING MISSING	211.8293 142.4115 174.2761 191.3706 244.8337 293.1219 346.9700 400.3125 412.2859 439.9266 181.1351 203.0902 212.2382 251.7685 289.0084 335.3654 384.3162 402.1452 419.9742 55.7512 72.6369	99.3919 MISSING MISSING MISSING MISSING MISSING MISSING MISSING MISSING MISSING MISSING MISSING MISSING MISSING MISSING MISSING MISSING MISSING	18.0153 MISSING MISSING MISSING MISSING MISSING MISSING MISSING MISSING MISSING MISSING MISSING MISSING MISSING MISSING MISSING MISSING MISSING
AVG MW MIXED SUBSTREAM *** DRY TOTAL TBPCRV C 0.0 % 5.0000 % 10.0000 % 30.0000 % 100.0000 % 90.0000 % 100.0000 % D86CRV C 0.0 50.0000 % 50.0000 % 10.0000 % 50.0000 % 10.0000 % 10.0000 % 0.0 % 0	212.7231 4 PROPERTIES: *** 119.2892 187.2533 205.6258 252.6705 294.1040 342.0683 395.3349 410.9257 449.2331 166.1053 208.4104 227.2028 259.7252 289.9270 329.7269 378.5947 401.7833 424.9719 32.0375	46.9594 MISSING MISSING MISSING MISSING MISSING MISSING MISSING MISSING MISSING MISSING MISSING MISSING MISSING MISSING MISSING MISSING MISSING	211.8293 142.4115 174.2761 191.3706 244.8337 293.1219 346.9700 400.3125 412.2859 439.9266 181.1351 203.0902 212.2382 251.7685 289.0084 335.3654 384.3162 402.1452 419.9742 55.7512	99.3919 MISSING MISSING MISSING MISSING MISSING MISSING MISSING MISSING MISSING MISSING MISSING MISSING MISSING MISSING MISSING MISSING MISSING	18.0153 MISSING MISSING MISSING MISSING MISSING MISSING MISSING MISSING MISSING MISSING MISSING MISSING MISSING MISSING MISSING MISSING MISSING

•

.

.

.

30.0000 50.0000 70.0000 90.0000 100.0000 VLSTDMX BBL/DAY APISTD SGSTD WAT	124.5318 154.2626 194.4368 239.8796 253.3487 286.7730 1.4168+04 23.7934 0.9112 10.9991	MISSING MISSING MISSING MISSING MISSING 1.4930+04 120.5348 0.5614 13.4526	$118.1247 \\ 153.4472 \\ 198.5818 \\ 244.1714 \\ 254.5274 \\ 278.6093 \\ 4992.0293 \\ 24.1580 \\ 0.9090 \\ 10.9923$	MISSING MISSING MISSING MISSING MISSING 5.0324+04 47.9602 0.7885 11.1501	MISSING MISSING MISSING MISSING MISSING MISSING MISSING MISSING MISSING	
			•			

. ·

.

•

ASPEN PLUS PLAT: WIN32 VER: 11.1 04/24/2007 PAGE 43 GUJARAT FCCU GAS PLANT SIMULATION PROBLEM STATUS SECTION

BLOCK STATUS